# **New Zealand National Bridge Congress 2016** September 24th to October 1st Daily Bulletin 3 26<sup>th</sup> September Editorial Staff: Nick Jacob & Mark Hangartner



The Novice winners: Mother, Vanessa Mercer and daughter Sapphyre Mercer. Thanks to Bridge NZ for their prize.



The Daily Bulletin is extremely grateful to Babich Wines for their on-going sponsorship. Babich is a top quality New Zealand vintner.

Babich Wines has been voted amongst the world's top 50 most admired wine brands in a survey by Drinks International.















#### **Congress Noticeboard**

NZ Open Pairs: 9:30am and 2:15pm

Back to the Future Teams: 10am and 2.15 Final 7:30pm

Goulash Pairs (walk-in) 7:30pm

"Even Homer Nods Award" - the expert who manages to make the biggest prat of him or herself by a masterpiece of inanity at the table. The experts DO nod in the most amazing ways — please share their efforts with the world.

#### The Del'Monte Award

Originally presented by Simon (Curly) Del'Monte this is presented annually for the most sporting act to come to notice at Congress. When you are recipient of an act of sportsmanship, *please tell us about it*.



Do you have a hand for the bulletin?

Fill in a form, leave it somehow in one of these boxes.



#### Contact the Editors:

Nick Jacob
Mobile 0221969576, nickjjacob@gmail.com
Mark Hangartner
Mobile 0277153987, nzbulletin@orcon.net.nz
Facebook (as a last resort)
https://www.facebook.com/mark.hangartner

Nick Jacob when not helping with the Bulletin has been doing good work in the playing rooms. Tony Oberdries and Adrian Abraham reported their auction.

NORTH EAST SOUTH WEST

Tony Adrian Nick

Pass Pass 1♦

X 3♦ 4♦ Pass

Pass!



Nick was sitting West and before the auction could end he turned to Tony to ask if he really wanted to pass 4♦. Brought to his senses the normal contract of 4♥ was reached.







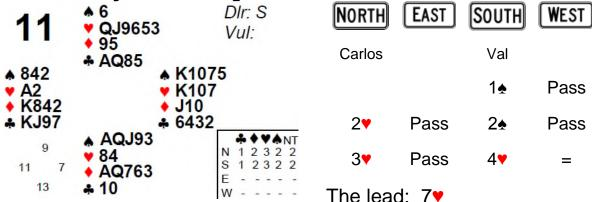








Recovery under pressure



After the heart lead and 2 rounds of trumps 4♥ looked dire. With a spade switch Carlos needed a few things to go right. First the spade finesse worked. He took A♠ ruffed a spade and took the diamond finesse which lost. At this point West needs to guard both the diamonds and clubs. If there is a diamond return the squeeze no longer works but quite understandably he tried the J♠. Carlos again took the finesse, A♠ and ran his trumps. On the last of these West is squeezed.



## **Great Lead Directing Double**

Or "Sometimes it is better not to know". Richard Solomon brought me this hand for board 13. On a multi auction with several bids alerted by no explanations sought you hear an alerted 3♥ and you hold ♥KJ9643. It must be a good time to double to suggest a lead right? Oops... the opener passes the double to show hearts! But thankfully partner has a great hand with a heart void and this contract goes down 3 tricks.















### Profile Ira Garrison



Ira came to New Zealand from the US as part of Operation Deep Freeze in 1967. He and his NZ born wife moved here to stay from 1973 to 2000.

He played bridge seriously in Auckland at Akarana. While they return frequently to see three grandchildren in Wellington. This is Ira's first Congress since 1994.

He is playing with John Evitt with whom he had a successful partnership decades ago.

## "One no-trump. Oh, please, God, no Trump."



Congress players can take some comfort that playing in New Zealand you can safely bid No Trump without raising any political hackles.

The Wall Street Journal reports on clubs throughout the US experiencing the sort of political division only that country can produce.

Some are embracing the opportunity to loudly and proudly declare themselves with No Trump bidding, other clubs have even offered matching bridge No Clinton memorabilia. <a href="http://www.wsj.com/articles/at-bridge-tables-no-trump-takes-on-a-whole-new-meaning-1469206897">http://www.wsj.com/articles/at-bridge-tables-no-trump-takes-on-a-whole-new-meaning-1469206897</a>







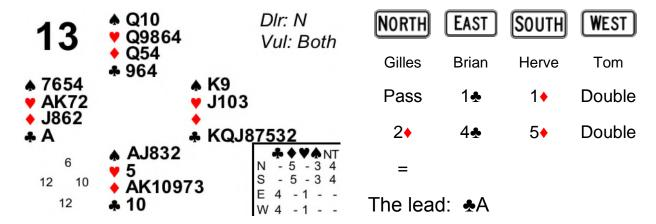








### The French Connection



Herve Cheval and Gilles Josnin are two names you may have noticed at tournaments in the Pacific region. The pair from Nouvelle-Calédonie played the 2015 APBF in Thailand and qualified for the A Final at the Gold Coast Pairs earlier this year. Herve showcased his technique on this hand from the first session of Pairs qualifying.

After a deceptive auction where South concealed his spades, West, Tom Jacob, was expecting a juicy penalty. He led the A, saw his partner's suit preference card, and switched to a spade to the A, and A. The A revealed the bad break, after which the A0 was passed through West. After crossing to dummy with the A0, South had to find a safe way of returning to his hand to draw the last trump. Both black suits would fail, but Herve navigated the position safely, exiting dummy with the A0. With both top heart honours in West, there was no way to promote the A1. Well played, Herve.

Tom would be wise to respect his opponents next time. An Ace-King, an Ace, and a possible trump trick is clearly not enough to set a five level contract opposite a Brian Mace four level rebid!















# Peter Busch battling the anomalies

Peter's programme Compscore Two has an anomalies checker. Essentially it flags situations where a wrong button may have been pushed.

#### It flags:

- Extreme results eg going off more than 7 tricks.
- Bidding games with too few points (15 for game, 19 for slam).
- Playing in a misfit (less than 6 cards).
- Any redoubled contracts.
- Any boards where EW and NS are declaring in the same strain.
- Tables where the same opening lead appears frequently.

Anomalies Checker - NZ Pairs Semi-Final Session 1 - Green A (25-Sep-16)

Exclude confirmed

On Board 12 - Prs 1 vs 9 are in 5H-N with a 4 card fit (NZ Pairs Semi-Final Session 1 - Green A (25-Sep-16))

On Board 12 - Prs 1 vs 9 are in a game contract (5H-N) with 15HCPs (NZ Pairs Semi-Final Session 1 - Green A (25-Sep-16))

On Board 16 - Prs 7 vs 6 are in a slam contract (6SX-N) with 18HCPs (NZ Pairs Semi-Final Session 1 - Green A (25-Sep-16))

On Board 12 - NS and EW are both playing in Heart contracts beyond the 2 level (NZ Pairs Semi-Final Session 1 - Green A (25-Sep-16))

In this example you can see an anomaly on Board 12 gets flagged 3 times (misfit, few points, and NS playing the same denomination as EW).

Peter runs the programme during the session to try to pick up errors before the round ends. It is so important for instance in a Swiss event to clear up errors before the next draw.

Commenting on the Youth event with a vast range of bridge experience, Peter found that the less experienced players are better at putting in the results correctly, even with those crazy redoubles.

Only a dozen instances occurred in our first day. Nonetheless those who would have been disadvantaged are no doubt grateful for the checks. Yes it can be a big deal but with those who work quietly alongside ensure players get the fairest playing conditions possible.







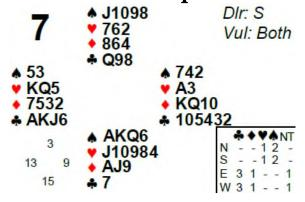








## When to reopen





ss ?

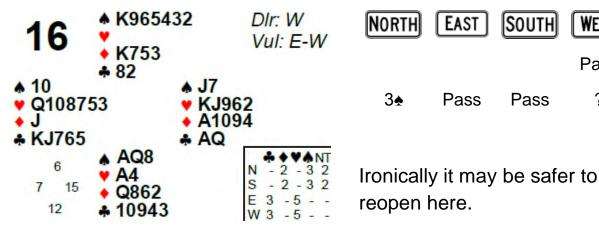
What are your options here?

Really at any form of scoring to reopen vulnerable with the East hand risks terrible consequences.

On this hand East-West can make a comfortable 3♣. But too many bad things could result from reopening.

**Pass** 

- Allow your opponents to find a spade fit.
- Encourage partner to try for a No Trump game
- Encourage partner to compete in without a spade fit.



Unusually EW (Kieran Crowe-Mai and Bob Sebesfi) don't have an opening bid to show a major/minor two suiter.

So after initially passing Kieran was able to back into the auction with 4 at adverse vulnerability, implicitly showing this sort of hand.















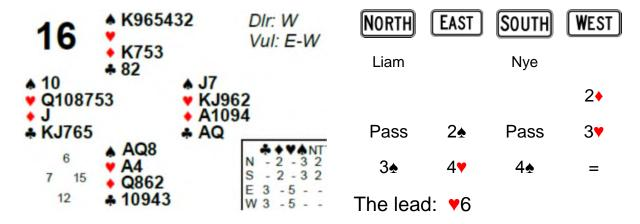
WEST

**Pass** 

?

This board also featured when Liam Milne and Nye Griffiths bought the contract in 4...

## A Thirsty Wolf



The adverse vulnerability did enough to scare East/West out of competing to the five level, so Liam Milne and Nye Griffiths were guaranteed a good score for playing 4♠ undoubled. The heart lead was won by the ♥A for a club pitch. Three rounds of trumps were followed by the ◆3 to the ◆Q. Dummy's ♥4 was ruffed in hand, and a fourth round of trumps saw a fatal diamond discard from East. Now the ◆5 was ducked to the ◆10 and ◆6, another heart was trumped in hand, and the ◆K was lost to the ◆A and, of course, dummy's ◆8. At trick 11, another heart saw Liam pitch his losing club so that he could ruff trick 12. And for trick 13? The ◆7 and a beer, thanks. Liam had turned his good score (-50) into a great score (+420) and in the process earned himself a tasty beverage.

#### Fancy Christmas in Rotorua?

If you're from Wellington and are interested in staying in Rotorua for Christmas, Heini Lux is looking to do a house swap. He has a three bedroom house and is looking for two or three bedrooms in Wellington. Heini will be here all week or you can contact the Bulletin staff if interested.









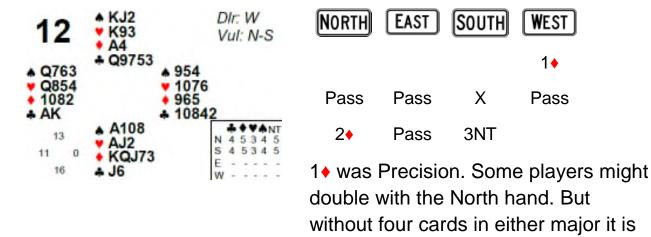






# What happens after you have reopened?

On this hand Ashley Bach and Michael Cornell showed how to handle this situation.



On this hand a double from North would lead to a juicy penalty for N/S but once he passes, this opportunity is lost.

reasonable to pass.

On some hands South might prefer to pass 1 ◆ and let EW play in this misfit, but here the risk of missing game is too great and +250 is not good enough. A reopening 1NT shows an 11-14 count hand, so here the only option is to double intending to bid 1NT if partner bids either major.

Now North has a problem, jumping to 3♣ would show a weaker hand with a better club suit, jump bidding to 2NT would be right for values but the diamond stop may not be enough, and often the no trumps will play better from the South hand.

(Note that a psychic 1NT response from East may make the auction difficult for N/S. When you hold a near-Yarborough opposite a limited opening, try to stop the opponents bidding their easy game!)















# Welcome to Congress the Novice pairs

It was great to feel the enthusiasm of the novice section, who played the same hands as the other events.



Jane Weir , Lois Jones , Sharron Rusden , Dennise Biddick



Graham Burgess , Cathy Burgess , Donna Prentice , Jane Muggeridge



Ross Mcintyre , Malcolm Kirkby , Diann Voyce , Lynn Ryan



Carissa Oliver, Karen Harper, Jane Divett, Megan Jolly



Stephen Bennett , Susan Ewen , Robert Patrick , Carol Willoughby

















Norman Thomson , Ian Gilbert , Nan Holdsworth , Mary Mackwell



Lynne Boyack , Bruce McCutchan , Leanne Curry , Olwyn Kerr



Trevor Bell , Kay Bell , Sue Aitken , Paula Schwikkard



Glenice Russell , Janice Wilton , Anna-Therese Riki , Melanie Dixon



Angela Newton , Keryn O'Brien , Hilary Wilson-Hill , Richard Myers



Russell Pearce , Flora Edwards , Heidi Tormey , Sue Spinks

















Sue Walls , Jo Griffiths , Delande Lazarus , Clifford Lazarus



Rodney Vercoe , Dexter Morgan , Sapphyre Mercer , Vanessa Mercer

# Happy Birthday Susan Humphries

### Cards at Congress

Next to the Bookshop there are cards for sale at \$5 which support Youth Bridge.

Happily there is always a good reason to buy one.

Today it is to say Happy Birthday to Susan Humphries who also arrived in 1986. A valiant champion for NZ youth bridge, Susan plays in the NZ women's team and currently lives in Sydney.

















### **Novice Pairs**

Sapphyre Mercer	Vanessa Mercer	64.1%
Carissa Oliver	Karen Harper	63.8%
Trevor Bell	Kay Bell	60.4%
Sue Aitken	Paula Schwikkard	59.0%
Ross McIntyre	Malcolm Kirkby	55.8%
Donna Prentice	Jane Muggeridge	55.7%
Sue Walls	Jo Griffiths	53.4%
Norman Thomson	Ian Gilbert	52.1%
Robert Patrick	Carol Willoughby	52.1%
Glenice Russell	Janice Wilton	50.7%
Jane Divett	Megan Jolly	50.5%
Sharron Rusden	Dennise Biddick	50.3%
Heidi Tormey	Sue Spinks	50.3%
Lynne Boyack	Bruce McCutchan	50.2%
Jane Weir	Lois Jones	49.7%
Rodney Vercoe	Dexter Morgan	49.2%
Russell Pearce	Flora Edwards	48.8%
Delande Lazarus	Clifford Lazarus	48.5%
Diann Voyce	Lynn Ryan	47.6%
Leanne Curry	Olwyn Kerr	46.2%
Angela Newton	Keryn O'brien	43.5%
Hilary Wilson-Hill	Richard Myers	42.8%
Nan Holdsworth	Mary Mackwell	42.8%
Anna-Therese Riki	Melanie Dixon	39.8%
Stephen Bennett	Susan Ewen	36.3%
Graham Burgess	Cathy Burgess	35.7%





# NZ Pairs Open

1	Michael Whibley	Matthew Brown	45.29	69.1	62.055	176.45
2	Martin Löfgren	Daniel Skipper	59.72	56.4	59.08	175.19
3	Peter Hollands	Tony Nunn	53.64	60	61.31	174.95
4	Rosie Don	Michael Courtney	57.44	58.01	58.165	173.61
5	Jeff Miller	Graeme Stout	57.14	60.06	54.165	171.36
6	Brian Mace	Tom Jacob	57.95	59.21	54.125	171.28
7	Jeter Liu	Dong Huang	59.97	53.04	56.6	169.61
8	Susan Humphries	Steph Jacob	53.34	60.53	54.065	167.93
9	Patrick Carter	Julie Atkinson	53.74	59.17	54.625	167.54
10	Justin Howard	Simon Hinge	59.31	49.01	59.02	167.34
11	Liam Milne	Nye Griffiths	56.17	54.71	55.385	166.27
12	Leo Lin	Clair Miao	46.26	59.51	59.57	165.33















13	Lorraine Stachurski	Mindy Wu	50.81	54.73	59.085	164.62
14	Sylvester Riddell	Mark Robertson	51.92	62.39	50.21	164.52
15	Michael Cornell	Ashley Bach	55.31	50.56	56.425	162.3
16	Gilles Josnin	Hervé Cheval	61.69	46.37	53.62	161.68
17	Rodrigo Garcia Da Rosa	Jane Lennon	55.57	46.99	57.465	160.02
18	Jo Simpson	Sam Simpson	53.14	53.54	53.18	159.86
19	Murray Wood	Rachelle Pelkman	48.68	52.86	58.085	159.63
20	William Jenner-O'shea	Vanessa Brown	56.28	46.12	57.19	159.59
21	Chris Mulley	Ed Barnes	49.85	53.12	56.245	159.21
22	Alan Grant	Anthony Ker	50.66	50.14	57.765	158.57
23	Gary Chen	Richard Solomon	53.69	43.01	61.625	158.33
24	Margaret Perley	Paul Freeland	57.79	48.88	51.2	157.88
25	David Skipper	Timothy Schumacher	54.05	52.13	51.23	157.41
26	Charles Ker	Wayne Burrows	45.55	58.6	53.045	157.19
27	Owen Camp	Anisia Shami	54.4	49.91	52.865	157.18
28	Graeme Norman	Patrick D'arcy	52.83	53.39	50.77	156.99
29	Brett Glass	Gary Foidl	60.98	40.13	55.26	156.38
30	Nick Jacob	James Coutts	53.74	46.67	55.94	156.36
31	John Evitt	Ira Garrison	49.54	52.45	54.165	156.16
32	Setsuko Lichtnecker	Peer Bach	52.13	51.59	52.355	156.07
33	Neill Ruddell	Tania Brown	48.38	53.48	52.455	154.32
34	Murat Genc	John Patterson	49.14	52.41	52.595	154.14
35	Ian Berrington	Grant Jarvis	53.44	42.51	58.025	153.98
36	Neil Stuckey	Barry Palmer	44.13	56.97	52.835	153.94
36	Kate Davies	Anne Somerville	48.84	53.94	51.155	153.94
38	Joan Butts	Martin Doran	47.67	51.55	54.33	153.55
39	Lindsay Glover	Moss Wylie	49.04	48.24	55.685	152.96
40	Alan Hamilton	June Glenn*	59.46	42.26	51.01	152.74
41	Karen Harris	Dean Sole	48.73	53.47	50.405	152.61
42	Wendy Ashton	Andrew Peake	47.37	53.82	51.065	152.26
43	Russell Dive	Gary Duncan	39.57	58.72	53.825	152.12
44	Max Morrison	Pavla Fenwick	40.03	59.67	52.375	152.07
45	Steve Gray	Lindsey Guy	54.15	45.95	51.885	151.98
46	Jane Skipper	John Skipper	53.34	47.65	50.855	151.84
47	Michael Seldon	Chris Dibley	48.73	51.01	51.985	151.73
48	Hank Ping	June Lei	51.82	47.67	52.14	151.64
49	Herman Yuan	Yuzhong Chen	50.1	46.28	55.02	151.4
50	Mayumi Katagiri	Takako Fujimoto	45.34	51.8	54.03	151.17
51	Chris Ackerley	Douglas Russell	55.52	39.14	56.34	151
52	Carlos Pellegrini	Val Gardiner	43.93	50.74	56.175	150.84
53	Bill Nash	Jim Wallis	51.21	47.42	52.12	150.76
54	Steve Boughey	Andrew Tarbutt	50.2	46.92	52.93	150.05
55	Alan Turner	Kenneth Yule	56.07	39.45	54.165	149.68
56	Marilyn Jackson	Greg Buzzard	44.69	52.46	50.4	147.54
56	Frances Sheehy	Anne M McGregor	41.7	51.91	53.93	147.54
58	Bradley Johnston	Nikolas Mitchell	50.05	46.33	51.06	147.44
	<del>-</del>					















59	Bob Hurley	Evelyn Hurley	45.75	50.52	50.975	147.24
60	Simon Brayshaw	Matthew Raisin	50.56	42.3	54.255	147.12
61	Cassie Morin	Liz McNeill	51.87	40.76	54.305	146.94
62	George Masters	Elizabeth Fisher	38.46	49.54	57.945	145.95
63	Peter Benham	Brian Cleaver	46.26	46.2	53.395	145.85
64	Philip Beale	Michelle England	49.09	45.7	50.96	145.75
65	Noel Woodhall	Ian Clayton	42.97	49.68	52.985	145.63
66	William Liu	George Sun	40.23	53.59	51.615	145.44
67	Glenn Coutts	Blair Fisher	43.83	48.18	53.275	145.28
68	Jenny Wilkinson	Shirley Newton	47.98	43.91	52.495	144.38
69	Jenny Millington	Barry Jones	48.48	43.96	51.36	143.8
70	Samuel Coutts	Sam Bailey	50.4	39	53.725	143.13
71	Rachael Goffin	Lynne Geursen	43.42	43.63	54.465	141.51
72	Geoff Eyles	Trevor Robb	40.89	49.83	50.335	141.06
73	Michael Johnstone	Paula Gregory	43.93	43.62	50.32	137.87
74	Patrick Kennedy	Geoff Norris	47.37	38.01	50.625	136
75	Bob Lawrence	Ann Woodhead	40.13	41.92	52.97	135.03
76	Russell Watt	Nola Clark	42.51	37.5	52.38	132.39
77	Laura Stephen	Sarah Garland	39.32	37	51.915	128.24
78	John Kruiniger	Mehboob Chiba	45.29	0	53.71	99
79	John Kruiniger	Judy Butler	0	51.04	0	51.04
	* withdrawn					

## **NZ Restricted Pairs**

John G P Kelly	Michael Neels	55.56	57.8	55.38	64.83
Peter Hensman	John O'connor	58.53	58.07	60.43	55.41
Jena Robinson	Edward Roggeveen	47.95	64.02	51.8	65.49
<b>Gwyneth Hopkins</b>	Max Robb	53.37	62.57	47.82	58.85
Jenny Delany	Susan Laurenson	57.34	50.79	57.69	55.68
Anthony Wilson	Dong Gao Bi	52.18	58.6	55.87	53.2
Kevin Whyte	Clare Coles	53.24	57.8	53.69	54.05
Michael Stuckey	Martin Reiss	46.76	55.56	56.66	59.21
Pam Tibble	Malcolm Fry	60.12	52.18	53.69	50.72
Sulochna Humphrey	Paul Carson-Wenmoth	54.03	53.7	47.21	60.17
Michael Wilcox	Liz Wilcox	48.88	53.97	58.36	52.89
Paul Hangartner	Tracey Lewis	52.91	50.6	66.2	44.22
Chris Collins	Sam Ward	55.56	53.9	61.13	43.13
Diane Emms	Jane Stearns	53.17	50.93	59.87	49.49
Naomi Hannah Brown	Priscilla Bloy	53.24	52.78	51.37	56.01
Tereska Knap	Bridget Hannaway- Willcox	58.6	51.52	49.62	53.19
Anne Barrowclough	Deborah Tangney	54.03	55.89	53.59	48.72
Gillian Alexander	June Hughes	48.88	56.08	42.05	64.21
Neil Beckett	Richard Andrew	53.11	42.72	58.98	55.77
Phil Rutherford	Ray Curnow	58.93	51.72	47.25	49.89
	Peter Hensman Jena Robinson Gwyneth Hopkins Jenny Delany Anthony Wilson Kevin Whyte Michael Stuckey Pam Tibble Sulochna Humphrey Michael Wilcox Paul Hangartner Chris Collins Diane Emms Naomi Hannah Brown Tereska Knap Anne Barrowclough Gillian Alexander Neil Beckett	Peter Hensman John O'connor Jena Robinson Gwyneth Hopkins Max Robb Jenny Delany Anthony Wilson Kevin Whyte Clare Coles Michael Stuckey Martin Reiss Pam Tibble Malcolm Fry Sulochna Humphrey Paul Carson-Wenmoth Michael Wilcox Paul Hangartner Chris Collins Diane Emms Naomi Hannah Brown Tereska Knap Anne Barrowclough Gillian Alexander Neil Beckett  Max Robb Max Robe Max Robb Max Robe Max Rob	Peter HensmanJohn O'connor58.53Jena RobinsonEdward Roggeveen47.95Gwyneth HopkinsMax Robb53.37Jenny DelanySusan Laurenson57.34Anthony WilsonDong Gao Bi52.18Kevin WhyteClare Coles53.24Michael StuckeyMartin Reiss46.76Pam TibbleMalcolm Fry60.12Sulochna HumphreyPaul Carson-Wenmoth54.03Michael WilcoxLiz Wilcox48.88Paul HangartnerTracey Lewis52.91Chris CollinsSam Ward55.56Diane EmmsJane Stearns53.17Naomi Hannah BrownPriscilla Bloy53.24Tereska KnapBridget Hannaway- Willcox58.6Anne BarrowcloughDeborah Tangney54.03Gillian AlexanderJune Hughes48.88Neil BeckettRichard Andrew53.11	Peter HensmanJohn O'connor58.5358.07Jena RobinsonEdward Roggeveen47.9564.02Gwyneth HopkinsMax Robb53.3762.57Jenny DelanySusan Laurenson57.3450.79Anthony WilsonDong Gao Bi52.1858.6Kevin WhyteClare Coles53.2457.8Michael StuckeyMartin Reiss46.7655.56Pam TibbleMalcolm Fry60.1252.18Sulochna HumphreyPaul Carson-Wenmoth54.0353.7Michael WilcoxLiz Wilcox48.8853.97Paul HangartnerTracey Lewis52.9150.6Chris CollinsSam Ward55.5653.9Diane EmmsJane Stearns53.1750.93Naomi Hannah BrownPriscilla Bloy53.2452.78Tereska KnapBridget Hannaway- Willcox58.651.52Anne BarrowcloughDeborah Tangney54.0355.89Gillian AlexanderJune Hughes48.8856.08Neil BeckettRichard Andrew53.1142.72	Peter Hensman         John O'connor         58.53         58.07         60.43           Jena Robinson         Edward Roggeveen         47.95         64.02         51.8           Gwyneth Hopkins         Max Robb         53.37         62.57         47.82           Jenny Delany         Susan Laurenson         57.34         50.79         57.69           Anthony Wilson         Dong Gao Bi         52.18         58.6         55.87           Kevin Whyte         Clare Coles         53.24         57.8         53.69           Michael Stuckey         Martin Reiss         46.76         55.56         56.66           Pam Tibble         Malcolm Fry         60.12         52.18         53.69           Sulochna Humphrey         Paul Carson-Wenmoth         54.03         53.7         47.21           Michael Wilcox         Liz Wilcox         48.88         53.97         58.36           Paul Hangartner         Tracey Lewis         52.91         50.6         66.2           Chris Collins         Sam Ward         55.56         53.9         61.13           Diane Emms         Jane Stearns         53.17         50.93         59.87           Naomi Hannah Brown         Priscilla Bloy         53.24         <















21	Sue Gibbons	Christine Yukich	47.22	49.21	60.76	50.19
22	Pippa Foley	Allayne Kennedy	59.06	39.68	53.3	54.61
23	Ross Stewart	Elaine Rayner	52.31	54.89	49.22	49.22
24	Lucy Schumacher	Matthew Schumacher	56.75	50.86	51.6	46.3
25	Joey Chang	See-Lin Lee	49.67	59.92	42.68	50.9
26	Graham Young	Shirley Bain	54.5	41.87	53.61	52.66
27	Hank Hemmes	Hermanna Hemmes	49.6	53.31	43.67	55.98
28	Anna Kalma	Jacob Kalma	41.34	52.25	53.55	55.17
29	Andrew Purves	Jenny Carr	54.23	56.22	46.08	45.55
30	Jenny Cooper	Jenny Pomeroy	51.46	49.27	56.43	43.96
31	Michelle Wintour	Dot Rapley	45.83	54.3	49.18	51.53
32	Lynn Hall	Judith Bishop	53.44	48.15	46.45	52.37
33	Carol Joseph	Nicky Bowers	50.33	51.06	48.99	49.84
34	Nan Wehipeihana	Tani T Blackburn	46.23	44.64	53.12	54.79
35	Rosemary McLaughlin	Kay Robb	54.03	44.31	51.17	48.5
36	Freda Herring	Yvonne Scarlett	59.19	43.39	54.98	40.13
37	Kerri Sherwood	Vera Verhaegh	53.64	39.42	48.16	56.08
38	Susan Scott	Haley Fenwick	45.37	48.88	50.68	50.72
39	Brian Sullivan	Brian Gallaher	52.78	42.33	53.69	46.51
40	Terri-Ann Scorer	Alan Walpole	47.29	49.21	53.31	45.41
41	Marilyn Janmaat	Elwyn Beatson	45.3	43.98	55.54	50.38
42	Olive Dent	Len Dent	49.54	59.59	38.08	47.7
43	Sharon Simiona	Leah Andrews	47.75	53.57	39.62	52.71
44	Peter Grooby	Barbara Campbell	40.87	47.88	49.74	46.35
45	Lynne Feather	Francey Rolls	48.48	46.56	38.24	50.53
46	Teresa Phillips	David Spencer	49.47	39.95	50.9	43.18
47	Pamela Skogstad	Suzanne Johnstone	52.98	45.63	40.13	43.44
48	Deborah Greenway	Gilda Rowland	49.01	39.48	45.06	47.7
49	Robert Brown	Sue Brown	46.83	32.34	48.63	48.89
50	Pam Butler	David Scarborough	41.07	52.84	40.47	40.27
51	Nicolette Bartoli	Wendy McEntegart	40.34	50.26	44	39.31
52	Enid Trower	Chris Trower	41.8	48.54	41.05	42.47
53	John Mitchell	Helen Barker	40.41	43.78	46.54	42.87
54	Janet Howell	Chris Sutton	41.87	51.12	47.07	33.25
55	Lanell Monreal	Heather Robertson	38.1	36.57	44.67	53.69
56	Kenn Winter	Pam Hancox	33.8	51.65	41.94	45.39
57	Rosemary Rolston	Natalie Chupin	49.34	43.85	44.92	33.42
58	Lynne Fegan	David Brewer	42.39	48.02	34.11	42.95













# **Congress Pairs**

1	David Appleton	Brad Coles	54.81	66.67	121.47
2	David Appleton Pam Crichton	Ross Crichton	66.45	53.94	120.39
3	John Wang	Alice Young	55.88	63.97	119.85
	John Davidson	Jamie Thompson	61.69	56.5	118.19
	Richard Grenside	Sue Grenside		57.14	116.19
5			59.36		
6	Kate Terry	Judy Pawson	60.91	52.79	113.7
7	Charles McMahon	John McMahon	50.02	62.32	112.34
8	Mary-Ellen Newton	Dallas Dagg	57.82	54.03	111.85
9	Karen Martelletti	Julie Sheridan	55.74	55.72	111.47
10	Cheryl Winsor	Susan Rowe	58.65	52.75	111.4
11	Tony Oberdries	Adrian Abraham	54.29	56.5	110.79
12	Rebecca Osborne	Sita Monaghan	56.22	53.43	109.66
13	Johanna Perfect	Hamish Brown	52.16	57.28	109.44
14	Carolyn Yeomans	Jan Whyte	57.95	51.19	109.14
15	Graham Wakefield	Mike Pemberton	55.16	52.61	107.77
16	Lee Walters	Patsy Walters	49.72	57.28	107
17	Peter McCaskill	Jeff Thompson	63.01	43.86	106.87
18	Jill Cottle	Bill Humphrey	56.51	50.23	106.74
19	Stephen Brookes	Adrienne Kelly	52.8	53.53	106.33
20	Colin Carryer	Sandra Calvert	58.55	47.53	106.08
21	Sharon Stretton	Dave Mitchell	52	53.43	105.43
22	Carol Richardson	Andi Boughey	50.19	54.95	105.13
23	Jerry Chen	James Yang	54.8	50.27	105.08
24	Graham Stern	Alan Parkes	49.53	55.49	105.03
25	Alister Stuck	Russell Wilson	51.72	53.16	104.88
26	Noel Grigg	Kathy Yule	57.27	47.3	104.57
27	Sue Spencer	Leslie Watt	51.96	52.47	104.43
28	Murray Phillips	Alan Geare	52.35	51.97	104.32
29	Lorraine McArthur	Eleanor Morel	46.84	57.37	104.21
30	Dale Lacey	Robyn Freeman-Greene	45.13	58.88	104.01
31	Trudy Lange	Rosemary Matskows	49.87	54.03	103.9
32	Suzie Braithwaite	Andrew Braithwaite	58.28	44.87	103.15
33	Andrew Liu	John Mcintosh	53.88	48.49	102.37
34	Ella Gray	Tipa Goodwin	51.67	50.14	101.81
35	Trish Downward	Mary Buckland	51.11	50.64	101.75
36	Bev Henton	Carol De Luca	44.95	56.64	101.59
37	Pat Oyston	Anita Thirtle	51.97	49.36	101.33
38	Martin Bloom	Peter Gill	44.75	56.41	101.16
39	Yang Wang	Kevin Fan	52.72	48.08	100.8
40	Heather Jared	Warren Johnson	49.52	51.19	100.71
41	Nico Ranson	Chris Rhodes	50.41	50.23	100.64
42	Harry Shepherd	Tony Winters	54.86	45.28	100.14
43	Tom Winiata	Tom Henwood	49.63	50.18	99.82
44	Eric Glass	George Lo	51.77	47.53	99.29
77	Life Glass	GCOIGC LO	31.77	77.55	JJ. <u>Z</u> J















45	Alan Dawkins	Carolyn Black	46.88	51.97	98.84
46	Rona Driscoll	John Driscoll	51.51	47.3	98.81
47	Stephen Francks	Colin Roberts	44.62	54.08	98.69
48	Kathy Ker	Murray McMillan	57.54	41.07	98.61
49	Hideko Takeuchi	Kotomi Asakoshi	47.4	50.87	98.27
50	Merle Marr	Bruce Marr	52.01	46.25	98.26
51	Peter Collinge	Cecile Gyde	46.65	51.51	98.16
52	Kieran Crowe-Mai	Bob Sebesfi	47.39	50.69	98.08
53	Verna Brookes	Ken Dawson	48.31	49.63	97.95
54	Arthur Bennett	Gillian Bennett	46.62	51.28	97.9
55	Ella Pattison	Vicki Bouton	37.71	60.16	97.88
56	Stephen Goodman	Bruce Inglis	49.06	48.81	97.87
57	Max Wigbout	Joan Waldvogel	48.18	49.18	97.36
58	Roger Minchin	Carol Minchin	47.96	49.27	97.22
59	Cynthia Clayton	Judy Mcleod	50.41	46.47	96.88
60	Richard Lapthorne	Neil Hawkins	44.94	51.42	96.36
61	Verona Edlin	Vanshita Singh	48.64	47.48	96.12
62	Rodney Harris	Lucie Armstrong	45.55	50.32	95.87
63	Phil Lennon	Fuxia Wen	45.32	49.63	94.95
64	John Cormack	David May	47.01	47.89	94.91
65	Ross Sherwood	Kevin King	46.13	48.67	94.81
66	Barbara Fechney	Pamela Dravitzki	54.46	40.34	94.8
67	Annette Maluish	Andrew Mill	55.46	39.19	94.66
68	Judith Nicol	Pam Bannatyne	46.88	47.76	94.64
69	Anne-Marie Russell	Amanda Smith	43.06	50.5	93.56
70	Raymond Cannell	Jana Bott	45.31	48.17	93.47
71	Jeffrey Luh	Oliver Hoffmann	48.24	44.87	93.11
72	Gina Hsu	Faisal Alam	46.26	46.61	92.88
73	Alan Dick	Heini Lux	39.36	52.2	91.55
74	Robert Poulgrain	Peter Ramsey	49.81	41.71	91.52
75	Chris Bolland	Sandra Coleman	47.14	43.73	90.87
76	Jamie Zhu	Bob Wang	41.73	47.71	89.44
77	Alan Dormer	Anthony Hopkins	37.96	48.81	86.77
78	Chris Turner	Ian Brash	43.75	42.22	85.96
79	Rhondda Sweetman	Jane Snow	39.56	45.83	85.39
80	Julian Glyn	Pamela Glyn	42.74	42.45	85.18
81	Paul Tomlinson	Deborah Cooper	42.29	41.94	84.23
82	Pauline Andrews	Janet Barnard	42.4	41.76	84.15
83	Carolyn Wood	Robin Young	44.72	38.92	83.64
84	Malcolm Smith	Linda Lin	47.41	34.66	82.07
85	Doris Chapman	John Kearns	41.96	38.14	80.1
86	Hone Thomson	Ngaamo Russell Thomson	35.15	40.89	76.04













# **NZ Pairs Starting Positions**

#### **NEW ZEALAND PAIRS - FINAL**

Pair	Table			
28	1	N/S	MICHAEL WHIBLEY / MATTHEW BROWN	65.8
27	2	E/W	MARTIN LOFGREN / DANIEL SKIPPER	61.5
11	11	E/W	PETER HOLLANDS / TONY NUNN	60.7
22	7	N/S	ROSIE DON / MICHAEL COURTNEY	56.2
16	13	N/S	JEFF MILLER / GRAEME STOUT	48.6
5	5	N/S	BRIAN MACE / TOM JACOB	48.3
21	8	E/W	JETER LIU / DONG HUANG	42.7
10	10	N/S	SUSAN HUMPHRIES / STEPH JACOB	37.0
26	3	N/S	PATRICK CARTER / JULIE ATKINSON	35.7
15	14	E/W	JUSTIN HOWARD / SIMON HINGE	35.0
4	4	N/S	LIAM MILNE / NYE GRIFFITHS	31.4
6	6	N/S	LEO LIN / CLAIR MIAO	28.2
20	9	E/W	LORRAINE STACHURSKI / MINDY WU	25.8
9	9	N/S	SYLVESTER RIDDELL / MARK ROBERTSON	25.5
25	4	E/W	MICHAEL CORNELL / ASHLEY BACH	17.9
17	12	N/S	GILLES JOSNIN / HERVE CHEVAL	15.9
1	1	E/W	RODRIGO GARCIA DA ROSA / JANE LENNON	10.2
12	12	E/W	JO SIMPSON / SAM SIMPSON	9.7
23	6	E/W	MURRAY WOOD / RACHELLE PELKMAN	8.9
7	7	E/W	WILLIAM JENNER-O'SHEA / VANESSA BROWN	8.8
18	11	N/S	CHRIS MULLEY / ED BARNES	7.5
2	2	N/S	ALAN GRANT / ANTHONY KER	5.3
14	14	N/S	GARY CHEN / RICHARD SOLOMON	4.5
13	13	E/W	MARGARET PERLEY / PAUL FREELAND	3.0
24	5	E/W	DAVID SKIPPER / TIMOTHY SCHUMACHER	1.4
8	8	N/S	CHARLES KER / WAYNE BURROWS	0.7
19	10	E/W	OWEN CAMP / ANISIA SHAMI	0.6
3	3	E/W	GRAEME NORMAN / PATRICK D'ARCY	0.0















#### **NEW ZEALAND PAIRS - PLATE**

Pair	Table			
28	1	N/S	BRETT GLASS / GARY FOIDL	21.4
27	2	E/W	NICK JACOB / JAMES COUTTS	21.3
11	11	E/W	JOHN EVITT / IRA GARRISON	20.7
22	7	N/S	SETSUKO LICHTNECKER / PEER BACH	20.3
16	13	N/S	NEILL RUDDELL / TANIA BROWN	14.4
5	5	N/S	MURAT GENC / JOHN PATTERSON	13.8
21	8	E/W	IAN BERRINGTON / GRANT JARVIS	13.3
10	10	N/S	NEIL STUCKEY / BARRY PALMER	13.1
26	3	N/S	KATE DAVIES / ANNE SOMERVILLE	13.1
15	14	E/W	JOAN BUTTS / MARTIN DORAN	11.8
4	4	N/S	LINDSAY GLOVER / MOSS WYLIE	9.8
6	6	N/S	KAREN HARRIS / DEAN SOLE	8.7
20	9	E/W	WENDY ASHTON / ANDREW PEAKE	7.5
9	9	N/S	RUSSELL DIVE / GARY DUNCAN	7.0
25	4	E/W	MAX MORRISON / PAVLA FENWICK	6.8
17	12	N/S	STEVE GRAY / LINDSEY GUY	6.5
1	1	E/W	JANE SKIPPER / JOHN SKIPPER	6.1
12	12	E/W	MICHAEL SELDON / CHRIS DIBLEY	5.7
23	6	E/W	HANK PING / JUNE LEI	5.4
7	7	E/W	HERMAN YUAN / YUZHONG CHEN	4.6
18	11	N/S	MAYUMI KATAGIRI / TAKAKO FUJIMOTO	3.8
2	2	N/S	CHRIS ACKERLEY / DOUGLAS RUSSELL	3.2
14	14	N/S	CARLOS PELLEGRINI / VAL GARDINER	2.7
13	13	E/W	BILL NASH / JIM WALLIS	2.4
24	5	E/W	STEVE BOUGHEY / ANDREW TARBUTT	0.0
8	8	N/S	DAVID APPLETON / BRAD COLES	8.7
19	10	E/W	PAM CRICHTON / ROSS CRICHTON	6.1
3	3	E/W	JOHN WANG / ALICE YOUNG	3.2











