# **New Zealand National Bridge Congress 2015**

September 26th to October 3rd

**Daily Bulletin 3** 

28th September

Editorial Staff: Mark Hangartner

Welcome to day three of Congress,

# Is this too small to read? There are a few copies in larger format at the registration Desk. Ask for one!

By now the <u>NZ Restriced Open Pairs</u> will have completed. Congratulations to NZ Bridge on adding this event which judging by the number of entries and the feedback I received went very well.

One of the effects of this event is to make qualifying rounds for the <u>New Zealand</u> <u>Open Pairs</u> very competitive indeed. So if you made it through to the plate or the final, well done. If you didn't never mind there is always the teams.

Winners of the Novice Pairs: Lee McGovern, Heather Robertson, Poppy & Will Fulton







The Daily Bulletin is extremely grateful to Babich Wines for their on-going sponsorship. Babich is a top quality New Zealand vintner.

Babich Wines has been voted amongst the world's top 50 most admired wine brands in a survey by Drinks International.

#### **Congress Noticeboard**

#### **Monday October 1st**

NZ Pairs Final: 9:30am & 2:15pm

Back to the Future Teams: 10:00am & 2:15pm

Back to the Future Final Only: 8:00pm

Rubber Final 8:00pm

Goulash Pairs 8.30 pm

#### **Goulash Pairs - \$5 Table Money**

As this is an additional event, there will be a \$5 entry charge. 50% of the money collected will be returned as prize money and 50% will go to the New Zealand Bridge Foundation. Goulash dealing is done in groups of cards and this ensures that there will be wild and woolly distributions. It really is FUN bridge.

### **Tuesday October 2nd**

NZ Teams Q1 10:30am - Lunch - NZ Teams Q2 & Q3 1:30pm - Dinner - NZ Teams Q4 & Q5 7:45pm

#### **Back To The Future Teams**

Entries close at the desk at 9 am. If you want team-mates please see Nola or Gwyn at the Congress Desk. Remember that you must play each session with a different partner. It may be tactically advisable to play your most practised partnerships in order to qualify or to save them for the final .....you decide. Teams containing contestants in the Rubber final CANNOT qualify for the final of this event. Only 26 teams qualify for the final. Any request for substitutes must be approved by the Chief Director

#### **New Zealand Teams**

Entries close at 9.00 am on Tuesday. System regulations for the Teams will be published tomorrow















#### **Overseas Players**

Please use your NZ computer number when using the scorers. If you don't know your number, please see Nola or Gywn at the desk

#### **Correction Period**

The correction period for each Matchpoint pairs event expires 30 minutes after the scores are made available for inspection. This includes the back to the future teams.

The correction period for each match in the teams and swiss pairs expires 15 minutes after the scheduled conclusion of the following match and 30 minutes after the scores are made available in the final match of each session.

# Vugraph in the bar

You asked for it the tech staff provided it. Mary-Ellen asked me if we could provide it, I took it to Murray and immediately David was on the job testing it out. "You know about BBO Vugraph?" I ask, "Never heard of it but if it comes over the Internet should be possible." It might mean an early start for keen fans.

The eternal plea from editors of bulletins is give me your stories. I know there gems out there and unless you tell me. If there are extra copies of bulletins you might like to take them back to your club, it may attract future congress players, and even better if there is a story involving a player from your club or region. Thanks to Alan Parkes my first email contribution!















### Welcome to the novitiate

If I were Douglas Russell I would have several erudite word plays about mothers superior, wimples, learning the rule, and enclosed orders.

The Novices competition took place today, welcome to all these who are making their Congress debuts.



NS Sue Aitken & Paula Schwikkard, EW Josephine Gordon & Barbara Andrews



NS John Paine & Christine Judd EW David Dunlop & Sinny Wei

















NS Sheryll Hill & Leanne Crosby, EW Jon Verhoek & Jill Rogers



NS Jane Weir & Mariane Kingham EW Michelle Stevens & Karen Mackenzie









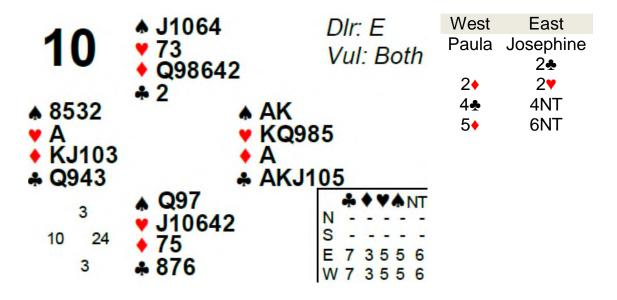






### First slam in the Novice section

For at least one of our players in the novice section board 10 will be memorable for a long time to come. This was the first time she bid and made slam. Something good happened in the play and she made 7.



More players had more gadgetry to get to the grand in clubs. How did you fare?



Josephine (Jose) with her prize.

May there be many more slams to come!















### All the Novice prizewinners



Joint winners



















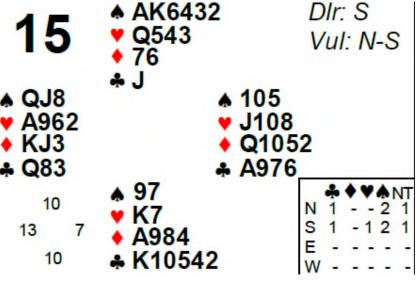






# Who needs a 6-2 fit when a 4-2 will do?

Alan Parkes writes: My partner Graham Stern and I were playing N-S



I passed with the south cards and west opened 1NT. Graham decided to bid 2♦ showing ♣+another at least 5/4 distribution with 11+ points but not necessarily 5 spades. With 3 card

support for the known suit I would bid 2♠ otherwise bid 2♥ which he can pass or bid 2♠ with 5 or bid a 5 card minor. Of course I have this sinking feeling but dutifully bid 2♥ which is passed out.

West leads the 3♣ won by East's A and a diamond returned. I won the A, played K♣ discarding a diamond from dummy. I ruffed a diamond then played A♠ and K♠ and a third spade. East ruffed with the 8♥ and I over ruffed with the K. I then played another diamond ruffed in dummy and played another spade which was ruffed by East with the 10♥ and I threw a club. West was a little distracted and under ruffed with the 2♥! East then played another club ruffed in dummy again. I led another spade ruffed by East with the J♥ and west had to under ruff with the 6♥ leaving the dummy holding the 6♠ and Q♥ and West with ♥A9. East was left with the Q♦ and 9♠ so the Q♥ in dummy became good. Making 3♥.

Who needs a 6-2 fit when a 4-2 will do? (with a little help from the opponents of course) for a middle score of 53%.

Thanks Alan, the joys of the sub-moysian.















# Ian Berrington and the fatal throw-in

17	<ul><li>♣ Q63</li><li>♥ 743</li><li>◆ J94</li></ul>	DIr: N Vul:	West lan	Colin	East Alan	South Sandra
<ul><li>AK4</li><li>AQJ98</li><li>AQ2</li><li>3</li></ul>	* AJ64	<ul><li>109752</li><li>102</li><li>10753</li><li>85</li></ul>	X 4 <b>♥</b>	Pass 1NT All pass	Pass Pass	1 <b>.</b> Pass
8 20 0 12	<ul><li>↓ J8</li><li>↓ K6</li><li>↓ K86</li><li>↓ KQ109</li></ul>	* ♦ ♥ ♦ N N 1 S 2 F - 234	Lead A	\♣		



Well used to getting himself out of trouble with little help from dummy this hand was child's play for lan Berrington who currently plays at Akarana.

lan ruffed the club continuation, cashed AK♠, and exited with a little . This was the first throw in, south cannot afford to ruff his partner's trick, that bares his K♥. Analysis shows that playing back a ♥ now still leaves declarer with a trick short and forced to play diamonds himself. But somehow it looks very unattractive and at the table Colin played a low ◆. lan took K♦ with A♦, cashed Q♦ and ... guess what threw in North again.

This is the fatal throw-in Colin having to choose between giving dummy an entry with a club or taking the finesse for declarer with a . Thanks to Colin Carryer for providing the story.







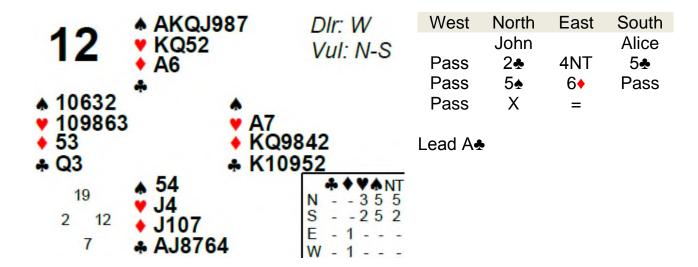








# Unusual NT gets too high



In both NZ Open the Restricted Open Pairs more than one East "fell in love with their hand". There was one pair who played 7.X going for a tasty 1400.

John Chen gave me this hand. He and Alice Young were not hard pressed to take this 4 light for a top in their section. IMHO East did the right thing pre-empting with 4NT but would be wiser to leave future decisions to partner. The natural 5♣ bid from south should have been a warning too.

When I watched Merle Marr play this, she opened a strong 1♣ Alan Grant jumped to 2NT. Merle ended the bidding by declaring 4♠. Alan lead K♦ taken by Merle who ventured a low ♥. Alan wasn't wasting his Ace so Merle had an entry to A♣ to dispose of the losing ♦ in her hand. Now she carefully played a ♥ back to K and Alan's Ace, and ruffed his return. Drawing just one round of trumps Merle ruffed her little ♥ in dummy to claim 12 tricks.

















# Play of the day

You can nominate your partner, opponent or yourself for this daily award.

All I need is for you to describe the play you made to achieve a great result.

Winning today is William O'Shea
















# Bridge in Auckland and Asian impact.

Those who were at the youth teams watching the enthusiastic youth from Macleans College and elsewhere will have noticed we have a big influx of new players from Asia particularly China, although many of the youth are NZ born.

At the NZ Bridge AGM in the context of developing bridge and club membership there was quite a lot of discussion of how this particularly affects Auckland.

At the Akarana we have had our numbers and our talent pool greatly extended with newer players and some who have played for many years in China. As well as Alice Young and John Chen mentioned earlier here is roundup of some of our regular players.

For many of these it is also there first times playing at Congress so a warm welcome to them all.



Leo Lin and Clair Miao, from Taiwan originally. Clair is studying in Auckland. She was a youth player in Taiwan. She and Gary Chen performed exceptionally well at the NZ Wide pairs.

















George Sun and William Liu. These two have played NZ teams for the past two years, this is their first NZ Pairs. Since forming a partnership at the end of last year they regularly feature performing well at Akarana.



Tony Jiang and Julia Zhu. Tony played 30 years ago in China at University and after a long break has come back to Bridge, while Julia has played only in New Zealand. They are a strong component of the Junior section of the Auckland Clubs team playing on Thursday.







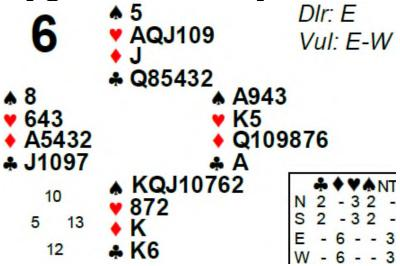








# Upgrade with shape



West	North	East	South
Jana	Henk	Ray	Laurie
		1♦	1♠
3♦	3♥	3♠	4♠
Pass	Pass	Χ	=

Lead A♦
In the Restricted Open Laurie
went one down for a good
result, but after the ♥ switch
to K and ♥ return Laurie
played trumps.

Ray held off two rounds and dummy pitched J♥. When Ray took his A♠ he continued a ♠ and Laurie realised if she had kept the heart she would have made.

Other bidding styles reveal this was a tricky hand to evaluate for both sides:

West	North	East	South		100		
	Jamie	4.	Matt				
2∳	2♥	1 <b>♦</b> 3 <b>♦</b>	1 <b>∳</b> 4 <b>∳</b>	6			
Pass	Pass	Pass	Τ <b>Σ</b>		TIEYC	RUE	
West Keiran	North	East Chris	South	West Evelyn	North	East Bob	South
		1♦	3♠	•		1♦	1♠
5♦	Pass	Pass	Pass	3♦	Pass	4♦	4♠
				Pass	Pass	5♦	=

Australian Matthew Thomson wrote in <u>Bid More, Play More, Enjoy</u> <u>More, Win More</u>, extolling the virtues of the 5431 shape hand. This hand would certainly be evidence for that view.

EW find their fit early on and it should be possible for both of them to envisage the layout. A ♥ bid by North actually makes it easier both for both East and South to go to game. Who got there first?
















# Cards and books



Helpful Hannah will assist you selecting from the fine range of cards and books. Proceeds from Card sales benefit Youth bridge.





Making the most of the beautiful weather to enjoy a picnic lunch or the BBQ.

Yes bridge players do enjoy fresh air!







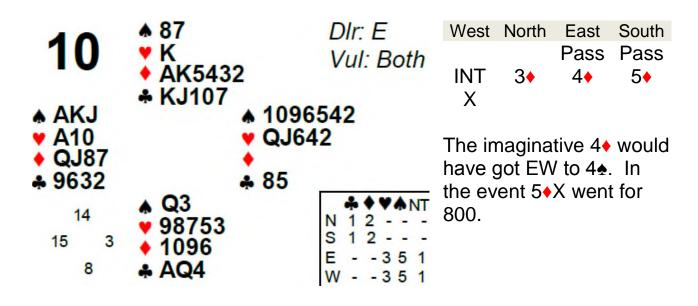




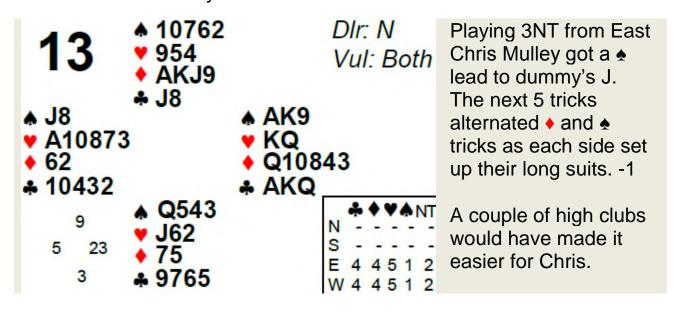




# Chris Mulley and Keiran Crowe-Mai like 🔸



But 13 wasn't so easy.



William O'Shea scored better when North having passed 2♦ decided to double 3♦ as lead directing. He was quick with the redouble and wrapped up 10 tricks. Had North doubled 2+ the score to EW would have been lower.















# Rubber Semi-finals



















# Trump coup in diamonds

7	♠ KJ105 ♥ AK64		Dlr: S Vul: Both	West	North	East	South 1
. 07642	♦ Q8 ♣ A32	. 0		Pass Pass	1 <b>∀</b> 2 <b>♦</b>	Pass X	1NT XX
<ul> <li>♦ 97642</li> <li>♥ Q10872</li> <li>♦ 9</li> <li>♣ K8</li> <li>17</li> <li>5</li> <li>6</li> <li>12</li> </ul>	AQ3 J5 K1062 Q975	<ul><li>♣ 8</li><li>♥ 93</li><li>◆ AJ754</li><li>♣ J1064</li></ul>			ad dire	_	the x and XX

As William explains it the trick is to ensure you reduce the East trump holding by playing spades but by trick 11 to make sure you can cross to dummy to lead through East's remaining diamonds.

**Caption Competition** 



Matthew Brown and Tania Brown























Enquiries: Kim Ellaway Phone: +61 7 3351 8602 or +61 4 1206 4903 | manager@qldbridge.com

WWW.QLDBRIDGE.COM/GCC



















# Submitting Your Entry



Please tear out pages 5-8 and send to:

Gold Coast Congress Entries, Peter Busch, PO Box 1441, BUDERIM, QLD 4556

Alternatively you can enter online at www.qldbridge.com/gcc and your entry will be acknowledged immediately. All entries lodged, including those received by mail, will be published on the website. Players can pay individually online. Entries close 24 hours prior to event start for all events. Late entries for Ivy Dahler Butler Swiss Pairs, Seres/McMahon Mixed Teams, Friday Teams and Friday Novice Pairs will be accepted up to 12:00 Noon on Thursday 25th February 2016. The QBA reserves the right to accept late entries and also reject entries without cause.



#### ELIGIBILITY

Unsure of your eligibility? Please use this chart for assistance. Overseas players may enter Novice, Restricted or intermediate events, however they must quote their local registration number & must be eligible to play in equivalent events in their own country.

Category	General Eligibility	NZ Eligibility
Rookie	Under 10 MPs as at 30/9/2015	less than NZ Certificate of Proficiency as at 01/01/2016
Under 50	Under 50 MPs as at 30/9/2015	less than NZ Club Master as at 01/01/2016
NOVICE	Under 100 MPs as at 30/9/2015	less than NZ Local Master as at 01/01/2016
RESTRICTED	Under 300 MPs as at 30/9/2015	less than NZ Master as at 01/01/2016
INTERWEDIATE	Under 750 MPs as at 30/9/2015	less than NZ National Master as at 01/01/2016
SENIORS	Must be born prior to 01/01/1958	
MIXED TEAMS	One of each gender playing in partner	rships at all times



#### IMPORTANT POINTS

- Gold Points are awarded in all events except Walk in Pairs.
- 2. List of prizes is published on the website after 1st January 2016.
- System Regulations published on website after 1st January 2016.
- Supplementary Regulations published on website after 1st February 2016.
- 5. Seating for Pairs and Teams Championships available on website 24 hours prior to event.





















#### New Zealand Pairs Final and Plate

					Carry	
Rank	Player1	Player2	S1	S2	Fwds	All
1	Andrew Janisz	Trevor Robb	64.26	50.18	57.21	171.64
2	Peter Mccaskill	Jeff Thompson	57.41	57.36	55.10	169.87
3	Jeter Liu	Dong Huang	54.12	61.24	54.18	169.54
4	Kathy Ker	Anthony Ker	50.50	57.36	61.24	169.10
5	Peter Hollands	Tony Nunn	46.16	66.04	56.28	168.48
6	Steve Boughey	Andrew Tarbutt	61.52	55.71	51.03	168.26
7	Stephen Burgess	Joe Quittner	46.80	69.72	50.86	167.38
8	Carol Richardson	Andi Boughey	56.57	52.45	56.81	165.83
9	Sartaj Hans	Michael Whibley	54.80	57.15	53.11	165.05
10	Rodney Dravitzki	Sandra Dravitzki	53.94	58.85	52.26	165.04
11	Dong Gao Bi	James Yang	51.37	59.43	53.69	164.49
12	William Liu	George Sun	60.64	53.26	50.31	164.21
13	Harry Shepherd	Tony Winters	60.47	49.69	53.41	163.56
14	Noel Grigg	Kathy Yule	52.44	52.81	57.44	162.70
15	Julie Atkinson	Patrick Carter	57.17	47.53	57.03	161.72
16	Martin Bloom	Peter Gill	56.95	41.17	63.11	161.22
17	Brian Mace	Tom Jacob	42.25	60.67	58.16	161.07
18	Moss Wylie	Lindsay Glover	53.34	51.65	56.04	161.03
19	Simon Hinge	Mike Doecke	52.15	55.79	52.98	160.92
20	Douglas Russell	Chris Ackerley	51.73	56.67	52.47	160.87
21	Alan Grant	lan Berrington	51.21	55.86	52.70	159.77
22	Sylvester Riddell	Mark Robertson	49.88	53.50	56.12	159.50
23	Pavla Fenwick	Max Morrison	51.50	52.17	54.93	158.61
24	Philip Beale	Michelle England	46.98	61.60	49.70	158.28
25	Fiona Temple	John Kruiniger	55.07	49.69	53.41	158.17
26	Gabby Feiler	Joe Haffer	55.50	45.28	57.21	157.99
27	Samuel Coutts	Sam Bailey	54.77	52.39	49.97	157.12
28	Martin Löfgren	James Coutts	51.92	51.04	54.11	157.07
====		:=========	===========		======	
29	Cynthia Clayton	Judy Mcleod	60.43	37.11	58.94	156.49
30	Nigel Kearney	Charles Cahn	48.20	57.50	50.73	156.42
31	Jan Alabaster	Jan Cormack	47.64	56.93	51.56	156.13
32	Merle Marr	Bruce Marr	57.50	45.99	52.60	156.09
33	Ellena Moskovsky	John Davidson	50.17	43.59	61.09	154.85
34	Adrian Abraham	Tony Oberdries	55.26	45.88	53.06	154.20
35	lan Clayton	Noel Woodhall	54.52	50.19	49.40	154.12
36	Margaret Perley	Paul Freeland	52.29	51.32	50.46	154.07
37	Spring Lin	Kevin Fan	49.70	52.18	52.09	153.96
38	Marina Darling	Justin Howard	53.70	42.62	56.84	153.16
39	Leo Lin	Clair Miao	51.44	51.24	50.36	153.04
40	Gary Chen	Richard Solomon	50.82	45.81	56.38	153.00
41	Bruce Batchelor	Fergus More	52.40	49.90	50.42	152.72
42	Ray Gruschow	Graeme Norman	41.23	61.19	49.81	152.23













43	Patrick Bugler	Toni Bardon	44.49	55.61	51.72	151.81
44	Pauline Gumby	Warren Lazer	42.77	53.48	55.50	151.75
45	Vanessa Brown	William Jenner-O'shea	56.99	44.49	49.73	151.21
46	Fraser Rew	Brad Coles	45.44	55.20	50.55	151.19
47	Wendy Ashton	Andrew Peake	44.44	52.46	53.88	150.77
	Timothy					
48	Schumacher	David Skipper	50.95	49.53	50.23	150.71
50	Jen Mcgowan	Daniel Skipper	50.78	44.69	54.85	150.32
51	John Patterson	Murat Genc	42.97	47.76	59.13	149.86
52	Geoff Eyles	Anne Somerville	50.14	48.70	50.80	149.63
53	Stephanie Jacob	Susan Humphries	46.30	49.45	53.82	149.56
54 	Russell Dive	Gary Duncan	50.27 	48.85	50.29	149.41
55	Lorraine Stachurski	Mindy Wu	48.30	47.66	52.80	148.77
56	Colin Carryer	Sandra Calvert	50.84	41.48	56.35	148.67
57	Pamela Dravitzki	Kate Davies	50.01	48.01	49.75	147.77
58	Dennis Mccaughan	Nina Hewitt	52.80	40.66	54.28	147.74
59	Murray Phillips	Murray Mcmillan	42.85	54.06	50.63	147.53
60	Paul Gosney	Daniel Braun	45.34	49.96	51.64	146.94
61	Hayden Seal	Diana Lees	54.22	42.81	49.89	146.91
62	Jamie Thompson	Matthew Brown	50.63	41.46	54.27	146.35
63	Mike Pemberton	Graham Wakefield	43.16	48.41	54.44	146.01
64	Anne-Marie Russell	John Buckleton	48.52	44.26	53.16	145.93
65	Herman Yuan	Yuzhong Chen	38.93	46.85	59.22	145.00
66	Trudy Lange	Rosemary Matskows	41.78	51.46	50.95	144.18
67	Kenneth Yule	Grant Jarvis	51.66	41.94	50.32	143.91
68	Neil Hawkins	Richard Lapthorne	46.86	46.53	50.47	143.86
69	Ken Bateman	Jan Whyte	43.01	48.78	51.86	143.64
70	Hans Evenbly	Kim Prescott	41.98	51.21	49.50	142.69
71	Steve Gray	Mairi Fitzsimons	41.45	46.59	54.23	142.27
72	Alan Doddridge	Jenny Wilson	45.46	45.99	50.62	142.08
73	Bob Lawrence	Ann Woodhead	44.95	44.57	52.39	141.91
74	Brett Glass	Gary Foidl	46.11	39.37	56.38	141.87
75	Carol Whitney	Frances Sheehy	39.93	50.21	49.95	140.09
76	Trish Downward	Mary Buckland	34.05	44.39	58.55	136.99
77	Heather Jared	Warren Johnson	49.19	33.10	54.02	136.30
78	Heini Lux	Michael Neels	43.28	33.40	57.21	133.89
49	Chris Mulley Withdrew from t	Kieran Crowe-Mai :he plate	53.92	36.23	60.23	150.37
		- 1				















### **Congress Pairs**

Rank	Player1	Player2	<b>S1</b>	S2	S - All
1	Peter Benham	Brian Cleaver	58.18	62.68	120.87
2	Peer Bach	Michael. Curry	61.43	58.78	120.21
3	Blair Fisher	George Masters	61.52	54.25	115.76
4	Vera Verhaegh	Malcolm Smith	54.47	60.49	114.96
5	Susan Rowe	Cheryl Winsor	59.12	53.11	112.23
6	Don Nightingale	Robyn Nightingale	60.66	50.98	111.64
7	Roger Minchin	Carol Minchin	53.7	57.58	111.28
8	Alister Stuck	Russell Wilson	57.97	51.91	109.87
9	Peter Collinge	Cecile Gyde	55.17	54.34	109.51
10	Pamela Canning	Elizabeth Fisher	48.6	60.69	109.29
11	Simon Brayshaw	Matthew Raisin	50.02	59.2	109.21
12	Sita Monaghan	Rebecca Osborne	49.61	59.12	108.73
13	Leigh Gold	Kitty Muntz	57.14	51.43	108.56
14	Graham Stern	Alan Parkes	54.6	53.92	108.52
15	Mary-Ellen Newton	Kate Terry	47.78	60.41	108.19
16	Jenny Millington	Barry Jones	52.16	53.76	105.93
17	Tracey Lewis	Christine Wilson	51.13	53.64	104.78
18	Pat Oyston	Martin Oyston	52.84	51.92	104.76
19	Arthur Bennett	Gillian Bennett	53.81	50.72	104.53
20	Nola Clark	Russell Watt	46.24	58.1	104.34
21	Pam Crichton	Ross Crichton	50.94	53.14	104.08
22	Tom Winiata	Tom Henwood	52.16	51.63	103.79
23	Elizabeth Quittner	Weindi Burgess	52.16	51.59	103.74
24	George Lo	Oliver Hoffmann	53.46	50.02	103.48
25	Andrew Liu	John Mcintosh	55.78	47.66	103.44
26	Julie Sheridan	Karen Martelletti	50.94	51.88	102.82
27	Karen Harris	Dean Sole	55.98	46.14	102.12
28	Tyrel Glass	Eric Glass	42.86	58.7	101.56
29	Nikki Riszko	Andrew Struik	49.66	51.78	101.43
30	Fuxia Wen	Paul Hangartner	50.88	49.57	100.45
31	Bob Hurley	Evelyn Hurley	56.11	44.15	100.26
32	David Macdonald	Patrick D'arcy	47.38	52.74	100.12
33	Alan Dormer	Anthony Hopkins	55.15	44.25	99.4
34	Peter Hall	Wayne Burrows	43.48	55.6	99.08
35	Glenys Dean	Lynne Feather	45.09	53.8	98.88
36	Ruth Mackinlay	Brian Gallaher	49.98	48.12	98.1
37	Johanna Perfect	Hamish Brown	52.56	45.4	97.96
38	Janet Barnard	Pauline Andrews	46.62	51.29	97.91
39	Andrew Mill	Annette Maluish	42.03	55.76	97.79
40	Peter Delahunty	Lynda Rigler	49.34	48.32	97.65
41	Faith Tislevoll	Steve Baron	54.12	43.08	97.2
42	Tony Jiang	Julia Zhu	45.08	51.86	96.94
43	Patsy Walters	Lee Walters	51.24	45.55	96.79
44	Sue Spencer	Bev Guilford	49.66	46.83	96.49













45	Alan Hamilton	June Glenn	52.13	44.23	96.37
46	John Driscoll	Rona Driscoll	51.21	45	96.21
47	Marilyn Jackson	Greg Buzzard	43.35	52.09	95.44
48	Yang Wang	Jerry Chen	49.1	44.22	93.32
49	Nikolas Mitchell	Bradley Johnston	48.64	44.53	93.17
50	Anita Thirtle	Alan Geare	48.35	44.63	92.99
51	Bev Henton	Carol De Luca	44.54	48.29	92.83
52	Tipa Goodwin	Setsuko Lichtnecker	51.09	40.33	91.42
53	Stephen Francks	Amanda Smith	42.29	48.09	90.38
54	Bob Wang	Jamie Zhu	44.15	44.69	88.84
55	Kees De Vocht	Sarah Garland	41.11	46.62	87.73
56	Michael Barton	Cherie Aston	46.34	40.94	87.28
57	Beverly Hendrikx	N Russell Thomson	51.74	35.11	86.85
58	Bruce Inglis	Stephen Goodman	52.03	32.16	84.19
59	Chris Turner	Ian Brash	40.97	41.78	82.75
60	Bill Nash	Jim Wallis	35.9	46.75	82.65
61	Tania Brown	Neill Ruddell	36.33	42.32	78.65
62	Gillian Corbett	Malcolm Wilson	32.71	42.35	75.07













### NZ Restricted Open

Rank	Player1	Player2	Session1	Session2	Session3	Session4	SessionAll
1	Michael Wilcox	Liz Wilcox	55.47	54.35	60.6	61.41	231.83
2	Michael Stuckey	Martin Reiss	64.67	54.98	51.18	58.06	228.89
3	Peter Hensman	Richard Parkinson	54.27	60.69	63.22	49.28	227.46
4	Alice Young	John Wang	59.61	63.68	49.18	53.71	226.19
5	Clare Coles	Kevin Whyte	49.44	57.97	53.99	63.41	224.8
6	Marie Milsum	Alison J Beer	61.42	47.01	49.37	66.3	224.11
7	Deborah Tangney	Anne Barrowclough	49.47	55.25	56.7	60.96	222.38
8	Neil Beckett	Richard Andrew	55.36	57.88	51.36	57.16	221.75
9	Pam Tibble	Malcolm Fry	61.04	54.26	53.8	49.09	218.19
10	Helen Walker	Kevin Walker	51.98	38.41	53.17	68.57	212.13
11	Julia Watson	Peter Watson	48.48	61.96	55.53	44.93	210.89
12	Michelle Wintour	Dot Rapley	54.67	35.33	60.05	60.42	210.47
13	Carolyn Parker	Nick Comber	56.81	54.8	41.58	56.7	209.88
14	Raymond Cannell	Jana Bott	49.44	49.28	53.53	56.7	208.95
15	Paul Carson-Wenmoth	Vivienne Sexton	51.16	60.14	54.35	41.12	206.77
16	Shirley Power	Rodney Harris	44.42	57.07	52.54	52.45	206.47
17	Josie Mckenzie	Judith Bishop	53.79	41.94	57.07	51.63	204.43
17	Chris Trower	Enid Trower	47	55.89	51.09	50.45	204.43
19	Joy Watkinson	Nicky Bowers	56.51	43.21	55.62	48.19	203.52
19	Andrew Purves	Jenny Carr	55.88	51.45	47.92	48.28	203.52
21	Ray Curnow	Phil Rutherford	46.16	48.91	53.26	52.9	201.23
22	Gilda Rowland	Deborah Greenway	39.78	54.89	53.99	51.9	200.56
23	Bev Gay	Mary Penington	45.84	56.7	53.44	43.66	199.64
24	Patrick J Kennedy	<b>Geoffrey Norris</b>	43.74	46.74	49.73	57.97	198.18
25	Dianna Middleton	Irene Hamilton	49.81	52.08	47.83	48.01	197.72
26	Susan Chapman	Sally Moore	44.06	52.63	54.17	46.47	197.32
27	Garry Brunton	Barbara Gordon	57.53	45.56	49.28	44.93	197.29
28	Sue Gibbons	Christine Yukich	57.48	50.18	50.63	38.59	196.88
29	Jenny Cooper	Jenny Pomeroy	46.94	49.91	58.88	40.76	196.49
30	Pru Robertson	Mike Cooper	53.82	48.46	49.18	44.84	196.3
31	Lorraine Mcarthur	Chris Sutton	56.09	52.08	44.11	43.21	195.49
32	Frank Vearing	Jo-Anne Heyward	46.73	47.83	57.7	42.21	194.46
33	Kate Mcfadyen	Gwyn Lobb	43.65	54.17	51.45	44.93	194.19
34	Maureen Pratchett	Vivienne Cannell	49.54	53.99	46.65	43.57	193.75
35	Bob Treloar	Judy Coulshed	54.61	42.84	44.66	48.46	190.57
36	Jill Ireland	Garry Howard	51.91	50.27	42.21	45.47	189.87
37	Alan Blackie	Ann Blackie	43.17	47.46	46.83	50.72	188.19
38	Pippa Foley	Allayne Gray	42.49	43.03	53.62	47.55	186.69
39	Pat Ware	Lynn Hall	50.62	53.35	43.03	39.22	186.22
40	Deborah Cooper	Paul Tomlinson	46.79	43.75	51.63	43.75	185.92
41	Hermanna Hemmes	Jacob Kalma	44.4	44.66	39.4	57.43	185.88
42	Diane Emms	Jane Stearns	55.81	35.69	38.95	48.73	179.18













43	Pauline Mulligan	Sharon Stretton	35.77	41.39	43.21	56.7	177.07
44	Anne Shearer	Barbara Campbell	41.25	46.74	44.93	43.93	176.85
45	Len Dent	Olive Dent	39.96	43.3	45.83	46.38	175.46
46	Pam Butler	David Scarborough	45.48	49.64	40.13	39.22	174.47
47	Carol Joseph	Brian Ashwell	48.08	43.66	30.43	48.01	170.18
48	Laurie Belfield	Hank Hemmes	37.63	44.57	43.03	41.67	166.88

#### **Novice Pairs**

Rank	Player1	Player2	Percentage
1	Heather Robertson	Lee McGovern	61.36%
2	Karen Harper	Maggie Fisher	55.23%
3	Gerry Maguire	Bruce Cresswell	51.36%
4	Ken Durbin	Terrey Durbin	50.68%
4	Sheryll Hill	Leanne Crosby	50.68%
6	Tina Fulton	James Fulton	50.23%
7	Jane Weir	Mariane Kingham	48.64%
8	Rodney Vercoe	Dexter Morgan	47.05%
9	Norma Cooke	Joan Lowe	46.82%
10	Sue Aitken	Paula Schwikkard	46.36%
11	Christine Judd	John Paine	46.14%
12	Sean Wilson	Sue Walla	45.45%
1	Will Fulton	Poppy Fulton	61.36%
2	Matthew Hughes	Elaine Hughes	58.86%
3	Lauren Lehndorf	Sharon Barton	57.50%
4	Josephine Gordon	Barbara Andrews	57.05%
5	Gill West	Phil West	54.55%
6	Jon Verhoek	Jill Rogers	52.05%
7	Michelle Stevens	Karen Mackenzie	48.86%
8	Larry Olsen	Phil Longville	45.91%
9	Neville Guy	Grant Pollock	45.00%
10	Vicki Green	Bev Bye	42.05%
11	Sinny Wei	David Dunlop	41.82%
12	Stephanie Eccles	Roisin Harris	35.00%















### **NEW ZEALAND PAIRS - FINAL**

<u>Pair</u>	<u>Table</u>		
28	1 N/S	ANDREW JANISZ / TREVOR ROBB	49.2
27	2 E/W	PETER MCCASKILL / JEFF THOMPSON	43.3
11	11 E/W	JETER LIU / DONG HUANG	42.1
22	7 N/S	KATHY KER / ANTHONY KER	40.7
16	13 N/S	PETER HOLLANDS / TONY NUNN	38.6
5	5 N/S	STEVE BOUGHEY / ANDREW TARBUTT	37.8
21	8 E/W	STEPHEN BURGESS / JOE QUITTNER	34.8
10	10 N/S	CAROL RICHARDSON / ANDI BOUGHEY	29.6
26	3 N/S	SARTAJ HANS / MICHAEL WHIBLEY	27.0
15	14 E/W	RODNEY DRAVITZKI / SANDRA DRAVITZKI	26.9
4	4 N/S	DONG GAO BI / JAMES YANG	25.1
6	6 N/S	WILLIAM LIU / GEORGE SUN	24.1
20	9 E/W	HARRY SHEPHERD / TONY WINTERS	21.9
9	9 N/S	NOEL GRIGG / KATHY YULE	19.0
25	4 E/W	JULIE ATKINSON / PATRICK CARTER	15.7
17	12 N/S	MARTIN BLOOM / PETER GILL	14.0
1	1 E/W	BRIAN MACE / TOM JACOB	13.5
12	12 E/W	MOSS WYLIE / LINDSAY GLOVER	13.4
23	6 E/W	SIMON HINGE / MIKE DOECKE	13.0
7	7 E/W	DOUGLAS RUSSELL / CHRIS ACKERLEY	12.8
18	11 N/S	ALAN GRANT / IAN BERRINGTON	9.1
2	2 N/S	SYLVESTER RIDDELL / MARK ROBERTSON	8.2
14	14 N/S	PAVLA FENWICK / MAX MORRISON	5.2
13	13 E/W	PHILIP BEALE / MICHELLE ENGLAND	4.1
24	5 E/W	FIONA TEMPLE / JOHN KRUINIGER	3.7
8	8 N/S	GABBY FEILER / JOE HAFFER	3.1
19	10 E/W	SAMUEL COUTTS / SAM BAILEY	0.2
3	3 E/W	MARTIN LOFGREN / JAMES COUTTS	0.0

#### **NEW ZEALAND PAIRS - PLATE**

<u>Pair</u>	<u>Table</u>		
28	1 N/S	CYNTHIA CLAYTON / JUDY MCLEOD	23.9
27	2 E/W	NIGEL KEARNEY / CHARLES CAHN	23.7
11	11 E/W	JAN ALABASTER / JAN CORMACK	22.7
22	7 N/S	MERLE MARR / BRUCE MARR	22.6
16	13 N/S	ELLENA MOSKOVSKY / JOHN DAVIDSON	18.4
5	5 N/S	ADRIAN ABRAHAM / TONY OBERDRIES	16.2
21	8 E/W	IAN CLAYTON / NOEL WOODHALL	15.9
10	10 N/S	MARGARET PERLEY / PAUL FREELAND	15.8
26	3 N/S	SPRING LIN / KEVIN FAN	15.4
15	14 E/W	MARINA DARLING / JUSTIN HOWARD	12.7
4	4 N/S	LEO LIN / CLAIR MIAO	12.3
6	6 N/S	GARY CHEN / RICHARD SOLOMON	12.1
20	9 E/W	BRUCE BATCHELOR / FERGUS MORE	11.2
9	9 N/S	RAY GRUSCHOW / GRAEME NORMAN	9.5
25	4 E/W	PATRICK BUGLER / TONI BARDON	8.1
17	12 N/S	PAULINE GUMBY / WARREN LAZER	7.9
1	1 E/W	VANESSA BROWN / WILLIAM JENNER-O'SHEA	6.1
12	12 E/W	FRASER REW / BRAD COLES	6.0
23	6 E/W	WENDY ASHTON / ANDREW PEAKE	4.6
7	7 E/W	TIMOTHY SCHUMACHER / DAVID SKIPPER	4.4
18	11 N/S	JEN MCGOWAN / DANIEL SKIPPER	3.1
2	2 N/S	JOHN PATTERSON / MURAT GENC	1.5
14	14 N/S	GEOFF EYLES / ANNE SOMERVILLE	0.7
13	13 E/W	STEPHANIE JACOB / SUSAN HUMPHRIES	0.5
24	5 E/W	RUSSELL DIVE / GARY DUNCAN	0.0
8	8 N/S	PETER BENHAM / BRIAN CLEAVER	12.1
19	10 E/W	PEER BACH / MICHAEL CURRY	6.1
3	3 E/W	BLAIR FISHER / GEORGE MASTERS	1.5