


National Congress 2018 Daily Bulletin 2

Editors: Alan Taylor, Stan Abrahams





New Life Members Alan Turner and Robin Young



Congress Noticeboard

Sunday

NZ Pairs Semi-Final, Restricted & Congress Pairs 10.00 am & 2.15 pm

Rubber Semi-Final 7.30 pm NZ Novice Pairs 2pm

Monday

NZ Pairs Final and Plate 9.30 am & 2.15 pm Back to Future Teams 10.00 am & 2.15 pm

Back to Future Final & Rubber Final 7.30 pm Goulash Pairs 7.30 pm

POLICY FOR CORRECTION OF SCORING ERRORS

1. The directors will change a scoring error which is reported by the player who has benefitted from the error.

- 2. Errors reported by the non-benefitting side must be confirmed to the director by the opponents unless, in the opinion of the director, the error is demonstrably obvious.
- 3. The Director In Charge's decision is final.

Review of Director's Ruling

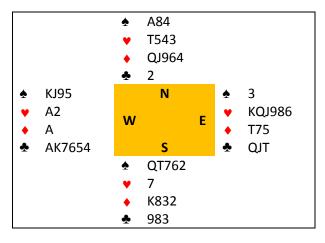
If a director gives you a riling with which you are uncomfortable, please advise the director that you would like a review of that decision by the Chief director. The director will advise you and your opponents where to meet with the Chief Director (usually Seminar Room 3)

Back to the Future Teams

This event runs on Monday for those who don't qualify for the Pairs Final or Plate. The format of the event is that over the three sessions (two qualifying and the final) each member of the team plays with each other member of the team. This means that it is inappropriate for substitutes to be allowed except in a genuine emergency. Therefore teams containing players who ar contesting the Rubber Final CANNOT qualify to play the final of the Back to the Future. As with all Congress events, substitutes can only be approved by the Chief Director.

The Start of the Pairs

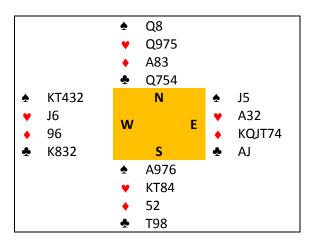
Board 1 gave East-West the opportunity to set off with a slam.



I watched 2014 champions Martin Bloom and Tony Nunn oppose NZ Senior Internationals Neil Stuckey and Barry Palmer.

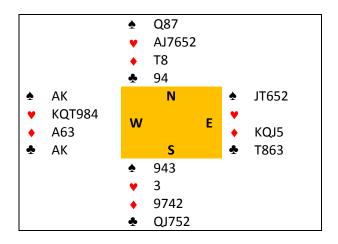
After Martin had passed as dealer, Neil opened a not immediately obvious 1 ♥. That sent Barry off to the races and they were quickly in 6 ♥.

There seem to be 13 top tricks if a spade isn't led and so it eventuated when Tony led a diamond.. As Barry and Neil play a multi, it is quite possible that had Neil opened a "responsible" 2◆ which could have led to Martin being on lead with the ♠A. Board 2 saw Neil take another view.



As dealer (E) he chose to open 1NT (15-17). Barry transferred him to spades and though Martin gave considerable thought to backing in, he didn't and there it rested. Diamonds looks to be an easier place to play but Neil was able to cobble together his 8 tricks after receiving the helpful lead of a club into his AJ tenace.

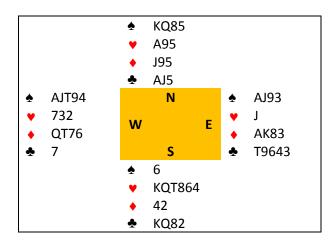
Martin and Tony got off to a real flier in the second round.



Tony opened 2♣ as West and Liam Milne overcalled 3♥! Martin doubled for takeout but, unsurprisingly, Tony didn't.

Martin led the ◆K and dummy went down in all its splendour. The defence scored 2 diamond tricks before Liam ruffed the third. He played a club to the Queen and Tony's King for Tony to return a trump. Liam put up his Ace and was looking quite sanguine – at least until Martin started thinking what to discard. The curtain came down on a rather inglorious 6 down for -1400.

Board 18 gave pairs the chance for active competition and a good sacrifice.



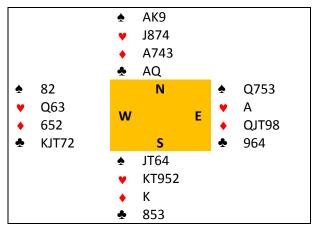
West	North	East	South
			2♥
2♠	4♥	4♠	Х
Р	Р	Р	

Justin Mill (S) opened 2♥, and Paul Wyer overcalled 2♠. With a good opening bid Michael Ware raised to 4♥. With a singleton heart and 3 trumps, Michael Courtney took the sacrifice at 4♠. Justin with a maximum, doubled, and Michael Ware was delighted to leave it in. After the ♥A, followed by Ace of Clubs and a Club, Paul cross- ruffed the hand, and carefully cashed the Ace of trumps before cashing 3 Diamond tricks, going 2 light for minus 300.

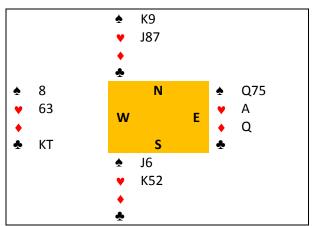
Double Dummy, on a small Club lead and a Spade switch at trick 2, West must be careful not to play the Spade Ace, otherwise they will go 3 light, (still a good sacrifice).

Tom WIniata and Tom Henwood had an easier ride as they received no interference for East-West and were able to declare 4♥ for what may be a typical result – making Courtney and Wyer's actions look very good.

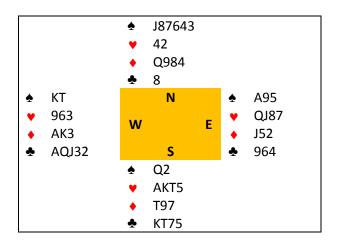
Michael W and Justin produced another couple of interesting boards in the first session.



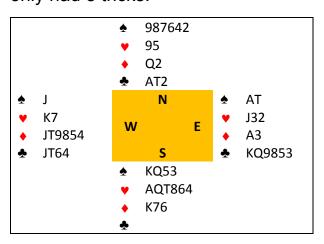
Justin declared 4 ♥ from South. He received the ♣J lead and successfully finessed the Queen. He continued a diamond to the King and a club back to the Ace. He discarded a spade on the •K, ruffed a diamond in the closed hand and a club in dummy. When he ruffed another diamond with the 10, West overruffed with the Queen West exited a spade to dummy's Ace to produce this position:



A trump exit endplayed East who could either give a ruff/sluff or solve the spade suit.



West opened 1♣ and Michael intervened with a 1♠ overcall – this may not meet with unanimous expert approval. East doubled and Justin redoubled. West rebid 3♣ and East called 3NT. Justin doubled this and Michael began to worry that he might contribute less to the defence than Justin was expecting. If Justin were to lead his ♠Q then declarer would have 9 tricks. Justin, however, has seen Michael's overcalls before and found a passive diamond lead and declarer only had 8 tricks.

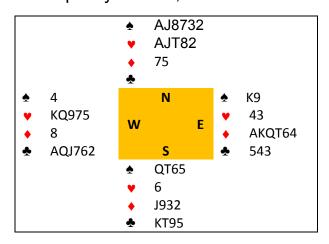


West	North	East	South
	Р	1♣	1♥
2♣	Р	3♣	Χ
Р	3♠	Р	4♠
Р	Р	5♣	All Pass

We hear a lot about the prepared ♣, 2 Plus, 3 Plus, but there seems no restriction on the number of clubs in these hands by Michael and Justin.

When North, Martin Lofgren, chose not to open 2♠, as many did, Michael opened 1♣. Richard Solomon chose to bid 1♥, not Double, and the bidding continued until NS eventually reached their par contract.

Michael now sacrificed in 5♣, and this went quietly one off, undoubled.



West	North	East	South
		1•	Р
1♥	1♠	2♦	3♠
4♣	4♠	Р	Р
5♣	5♠	Х	All Pass

Once again NS reached their optimum contract, and once more EW chose to sacrifice, this time non-vul vs vul..
Once again NS chose the 5 level, and once again it was too high. This time it was doubled, and Martin eventually went 2 light, doubled.

Michael and Justin certainly appear to enjoy clubbing their opponents.

Pre-empts Work (Sometimes)

A hand from the first session gave rise to some interesting discussion. The problem is in 2 parts: first up dealer.

You hold

♠ A42 ♥ 9 ♦KT97543 ♣ Q7

Both sides are vulnerable. What do you open? The experts are divided:

Jimmy Wallis: .Pass, not good enough to open at the 3 level vulnerable.

Michael Ware: 3♦ meets my requirements for a pre-empt.

Andrew Mill: Pass with a sideways glance at 1♦. If the ♣Q were in spades or diamonds I would open 1♦.

Alan Turner: Pass. Less than 12 hcp so now 1. Very poor suit quality so no 3.

Stan Abrahams - 1 ◆ don't pre-empt in case partner has 5 spades

Tom Jacob ; 1♦- 28 ZARS.

I found this comment totally opaque so Tom explained that ZARS points a re way of establishing whether or not to open. It is a three way process:

- Number of cards in your 2 longest suits – in this case 10.
- The difference in length between your longest and shortest here
- 3. Your point count using a scale of 6421 in this case 12

These total to 28 and the requirement to open a one level suit is 26.

Now the other side of the table. When I was told about the hand dealer had

opened 3♦ and partner had passed. What would you do with responders hand:

♠ KQ765 ♥ AQ72 ♦ J ♣ KJ4

Again the experts are far from unanimous:

Ken Yule: 3♠ - best of a bad bunch.

Barry Jones: Pass. I would bid at imps but 3♠ looks like a gamble.

Neil Stuckey - 3♠ partner can raise me with 3 cards and I would like the lead to come to my hand.

Fair enough but as 3♠ is forcing what is partner to do without 3 spades.

Michael Courtney has some science to assist;

I bid 3♠. Partner will bid 3NT with no fit and raise with 3 spades.

Peter Gill: 3NT – it's unlikely that partner has a spade fit. He may well not know that, with no fit, he should bid 3NT over 3.

Another "Blue" for Matthew

Each year, Auckland University has a "Blues" Award Dinner to commemorate achievement by students in Sports, Arts and Culture, Service and Leadership. Awards go to students who have represented their country and passed all university subjects.

In 2017, there were 114 such "Blues" awarded. In 2016 and 2017, the Supreme Award went to pole- vaulter, Eliza McCartney.

Matthew Brown received a Blue in 2016 after the New Zealand Open

Bridge Team finished equal fifth in the Olympiad in Poland. He is on course to complete his studies with a B Computer Science degree and on Friday 28th September received another "Blue" following the achievement of finishing 4th in the 2017 Bermuda Bowl.

Get your congress results by email and extra analysis with Pianola

This year's results are being published in Panola. If you haven't seen the service before, we think you're going to like it.
Pianola will give you

- Your results emailed to you straight after the game
- A breakdown of your average score in each role: declarer, defender – even dummy
- Analysis of your bidding and cardplay, compared to double dummy and best in field
- The ability to replay any hand with card by card guidance

If you're not already receiving Pianola emails when you play at NZ Bridge's other congresses, or have never played one before, please visit the Pianola stand over the first weekend to get added to the list.

For more information about Pianola and how it can benefit your local club, visit www.pianola.net

pianola

Smart tools for bridge clubs

Dinner Menu For Sunday

Roast beef sirloin w/baby vegetables, Mash & Gravy

OR

Crumbed Chicken Parmigiana, Chips & Salad

OR

Chicken or Prawn Caesar salad w/ Garlic Bread (Vegetarian & Gluten Free on request)

To Finish
Homemade Apple Crumble
with Cream

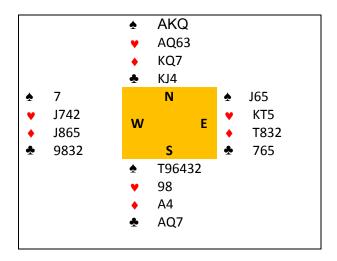
Safety In Numbers

You hold:

♠ AKQ ▼ AQ63 ◆ KQ7 ♣ KJ4

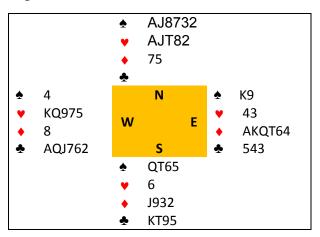
Partner opens a multi 2• and you ask with 2NT. Partner rebids 3NT which you work out shows a 20-22 2NT opener. You happily add his 20 (minimum) to your own 24 and decide that you have an Ace to spare and bid a confident 7NT.

The whole layout is:



South had accurately described his hand as a good weak 2 in spades while North had forgotten the system.

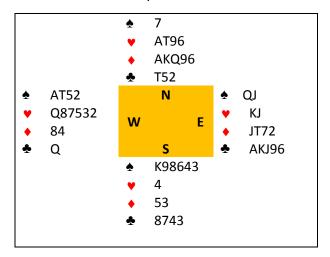
However, with spades not split 4-0, 13 tricks were not hard to assemble and NZ Bridge's Chairman Alan Morris magnanimously forgave wife Bev for her little adventure in the realms of higher mathematics.



Another to adventure numerically was Sebastien Yuen playing with Johnny Davidson. Sebastien opened a STRONG NT with the East hand, and nothing could stop Johnny from going to at least 6. Afterwards his partner told Stan to write that it was the Panda that bid 1NT, not him.

West	North	East	South
		1NT	Р
2♦	2♠	Р	Р
3♣	Р	3♦	Р
6♣			

A less imaginative 1NT led to declarer finding himself with no escape:



West	North	East	South
	1♦	1NT	2♠
3♥	Р	3♠	Р
3NT	All pass		

The lead was a small spade won by the Queen. The
▼K was ducked, and the ▼J was taken by the
Ace, and the ▼10 was returned. Declarer was
now at the crossroads. Can he duck and hope the
diamonds are blocked, or should he win, and
hope the ♣'s come in for 5 tricks when he
overtakes the Q♣? Another 3NT bites the dust.

Support Youth Bridge



NZ Pairs Qualifying

Rank	Player1	Player2	Session1	Session2	SessionAll
	1 SUSAN HUMPHRIES	ELLA PATTISON	69.8	61.32	131.12
;	2 MINDY WU	KATE TERRY	64.49	62.01	126.5
:	3 PATRICK D'ARCY	GRAEME NORMAN	61.78	62.65	124.43
4	4 MATT BROWN	STEVE BARON	62.43	60.23	122.66
!	5 ALAN GRANT	JOHN SKIPPER	64.76	56.46	121.22
(6 LIAM MILNE	JAMES COUTTS	63.14	57.65	120.79
-	7 PETER NEWELL	MARTIN REID	56.26	63.28	119.54
:	8 JUSTIN MILL	MICHAEL WARE	58.64	59.72	118.37
9	9 PATRICK CARTER	JULIE ATKINSON	60.62	56.55	117.16
10	0 MICHAEL JOHNSTONE	PAULA GREGORY	66.14	50.67	116.81
1:	1 NOEL WOODHALL	IAN CLAYTON	50.65	66.05	116.7
13	2 JIN YAN	WASON ZHOU	63.6	53.06	116.65
13	3 BEV HENTON	CAROL DE LUCA	51.63	63.83	115.45
14	4 JULIAN FOSTER	JENNA GIBBONS	58.67	56.38	115.04
1!	5 JAMES YANG	JEFFERY REN	58.04	56.93	114.97
16	6 CLAIR MIAO	WAYNE BURROWS	54.58	59.99	114.57
1	7 NICO RANSON	JOHN MCMAHON	61.11	53.39	114.5
18	8 PATSY WALTERS	LEE WALTERS	63.89	50.48	114.37
18	8 COLIN CARRYER	SANDRA CALVERT	53.79	60.58	114.37
20	0 JEFF THOMPSON	PETER MCCASKILL	58.32	55.13	113.45
2:	1 STEVE GRAY	LINDSEY GUY	53.82	57.29	111.11
23	2 JOHN EVITT	STEVE BOUGHEY	61.73	49.1	110.83
23	3 KITTY MUNTZ	LEIGH GOLD	50.81	59.84	110.65
24	4 JIM WALLIS	BILL NASH	52.87	56.95	109.82
2!	5 GEORGE MASTERS	BLAIR FISHER	60.32	49.45	109.77
20	6 GRAEME STOUT	JEFF MILLER	55.47	53.99	109.46
2	7 JUNE LEI	GARY CHEN	59.21	50.1	109.31
28	8 LES GOULD	GARY DUNCAN	49.78	59.45	109.23
29	9 KATE DAVIES	JOHN PATTERSON	49.68	59.23	108.91
30	0 MARTIN LOFGREN	RICHARD SOLOMON	53.63	54.34	107.97
3:	1 JOHN DAVIDSON	SEBASTIAN YUEN	57.45	50.29	107.74
33	2 JO SIMPSON	SAM SIMPSON	50.92	56.13	107.05
33	3 TIMOTHY SCHUMACHER	DAVID SKIPPER	54.2	52.71	106.9
34	4 ALISTER STUCK	RUSSELL WILSON	53.68	52.97	106.65
3!	5 BRIAN MACE	TOM JACOB	56.93	49.52	106.45
36	6 KATHY YULE	KENNETH YULE	51.54	54.89	106.43
3	7 GREG BUZZARD	HARRY SHEPHERD	49.13	57.23	106.36
38	8 VAL GARDINER	PETER GILL	52.36	53.64	105.99
39	9 PATSY MCCARTNEY	ANNE BARROWCLOUGH	56.58	48.99	105.58
40	O BRUCE INGLIS	STEPHEN GOODMAN	53.14	52.13	105.27
4:	1 DONG HUANG	GEORGE SUN	57.75	47.15	104.89
43	2 ANDREW LIU	YUMIN LI	50.27	54.59	104.86
43	3 GARY FOIDL	BRETT GLASS	49.68	54.73	104.4
4	4 JENNY MILLINGTON	BARRY JONES	49.57	54.43	104
4!	5 PETER BENHAM	BRIAN CLEAVER	57.5	46.45	103.95
46	6 CAROL RICHARDSON	ANDI BOUGHEY	40.38	63.13	103.51
4	7 TOM HENWOOD	TOM WINIATA	53.03	50.36	103.39

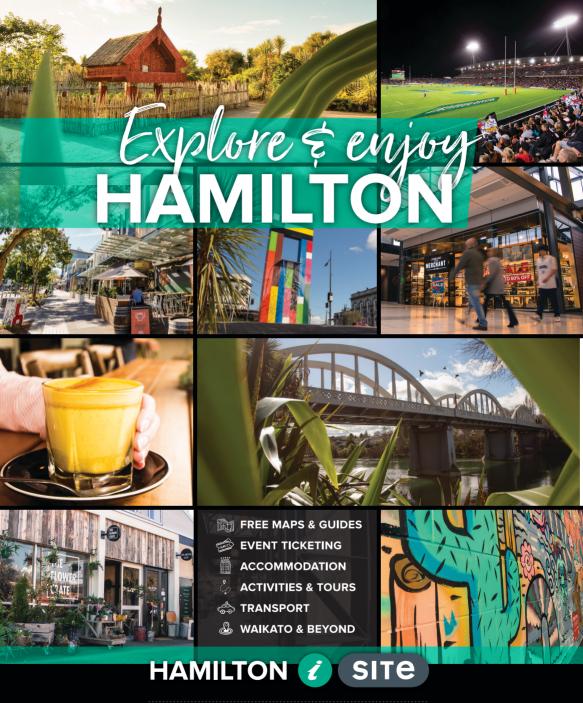
48 PAULINE GUMBY	WARREN LAZER	50.92	52.05	102.97
49 PAUL WYER	MICHAEL COURTNEY	52.76	50.17	102.94
49 JOHN KRUINIGER	FIONA TEMPLE	51.87	51.07	102.94
51 RAYMOND CANNELL	JANA BOTT	51.71	51.07	102.78
51 JANE SKIPPER	JANE LENNON	48.67	54.1	102.78
53 MARTIN BLOOM	TONY NUNN	52.36	50.34	102.69
54 MARK ROBERTSON	SYLVESTER RIDDELL	46.64	55.97	102.62
55 GEO TISLEVOLL	PREM SOUNDRA	45.4	57.22	102.61
56 ANDREW TARBUTT	NOEL GRIGG	44.34	57.29	101.63
57 JENNY WILSON	ALAN DODDRIDGE	44.64	56.76	101.4
57 MATTHEW RAISIN	KIERAN CROWE-MAI	52.65	48.74	101.4
59 MARGARET PERLEY	PAUL FREELAND	41.96	59.4	101.36
60 JOHN WANG	JETER LIU	48.37	52.84	101.21
61 ADRIAN ABRAHAM	TONY OBERDRIES	54.96	46.02	100.98
62 CAROLYN BLACK	DAVID MAY	52.63	48.32	100.94
63 PAVLA FENWICK	MAX MORRISON	54.36	46.32	100.68
64 MARY-ELLEN NEWTON	DALLAS DAGG	51.41	49.19	100.6
65 NEIL STUCKEY	BARRY PALMER	53.22	47.19	100.42
66 SPRING LIN	KEVIN FAN	49.73	50.66	100.39
67 CHARLES KER	MOSS WYLIE	50.54	49.77	100.31
68 LINDA CARTNER	GLENIS PALMER	49.65	50.5	100.15
69 ANDREW BRAITHWAITE	SUZIE BRAITHWAITE	49.95	50.15	100.1
69 JEFFREY LUH	DONG GAO BI	42.8	57.3	100.1
71 PAM TIBBLE	SARAH GARLAND	57.23	42.57	99.8
72 ROBYN NIGHTINGALE	DON NIGHTINGALE	44.07	55.7	99.77
73 SHARON STRETTON	DAVE MITCHELL	49.21	50.5	99.72
74 YIWEI QI	EDDY TAN	45.45	53.53	98.98
75 SAMUEL COUTTS	GLENN COUTTS	45.15	53.59	98.74
76 ALICE YOUNG	HANK PING	48.86	49.66	98.53
77 OWEN CAMP	ANISIA SHAMI	55.82	42.36	98.18
77 ADRIENNE KELLY	STEPHEN BROOKES	45.5	52.67	98.18
79 TONY WINTERS	DEBBIE COOPER	53.74	44.4	98.14
80 CAROLYN YEOMANS	JAN WHYTE	48.67	49.45	98.12
81 MIKE PEMBERTON	GRAHAM WAKEFIELD	51.14	46.8	97.94
82 MAIRI FITZSIMONS	GARY HANNA	53.47	44.45	97.92
83 HERMAN YUAN	YUZHONG CHEN	47.81	50.06	97.87
84 VICTORIA BOUTON	BRAD JOHNSTON	52.14	45.71	97.85
85 SUSAN LAURENSON	JENNY DELANY	43.99	53.78	97.76
86 PHILIP BEALE	MICHELLE ENGLAND	52.52	45.12	97.64
87 ROSIE DON	PAMELA NISBET	46.97	50.33	97.3
88 VERA VERHAEGH	MALCOLM SMITH	51.25	46.02	97.26
89 DEAN SOLE	WARREN JOHNSON	48.48	48.74	97.22
90 GRANT JARVIS	IAN BERRINGTON	50.32	46.55	96.87
91 GORDON FALLON	ALISON FALLON	42.66	53.88	96.54
92 ROBIN YOUNG	CAROLYN WOOD	45.64	50.42	96.06
93 DAN LULU	JOHN MCINTOSH	44.26	51.76	96.02
94 ANNE COSGROVE	MARILYN JACKSON	49.05	46.76	95.81
95 PAUL HANGARTNER	MARK HANGARTNER	46.4	49.39	95.79
96 MICHAEL CURRY	ELIZABETH FISHER	40.82	54.92	95.74
97 JERRY CHEN	JAMIE ZHU	44.64	51.07	95.74
J. JERRY CHEN	JANVIIL ZITU	44.04	31.07	JJ./ 1

98	NEIL HAWKINS	RICHARD LAPTHORNE	53.14	42.51	95.65
99	MURRAY PHILLIPS	MURRAY MCMILLAN	55.04	40.52	95.56
100	GEORGE LO	JIMMY CHING	46.8	48.36	95.16
101	BRUCE BATCHELOR	KEVIN SKOROPADA	51.87	43.07	94.93
102	FUXIA WEN	ANNE-MARIE RUSSELL	50.35	44.39	94.75
103	GRAHAM STERN	ALAN PARKES	44.53	50.13	94.66
104	NEIL RUDDELL	TANIA BROWN	43.36	51.19	94.55
105	ALAN CURRIE	ROBIN WEBCKE	52.38	42.09	94.47
106	TIMOTHY HEALY	HELEN HEALY	46.05	47.96	94
107	ANTHONY HOPKINS	MALCOLM MAYER	44.2	49.7	93.9
108	ANDREW PEAKE	WENDY ASHTON	43.82	50.02	93.84
109	JILL CHURCH	RHONDDA SWEETMAN	52.65	41.16	93.81
110	ALAN DICK	HEINI LUX	49.68	43.78	93.46
111	ANNE M MCGREGOR	ERNIE SUTTON	51.63	41.69	93.32
112	LUKE KELLY	CHRIS BOLLAND	52.28	40.75	93.03
113	TOBY GORDON	JANE MORRIS	37.08	55.94	93.02
114	JENNIFER BUCKLEY	JIM WOOD	39.49	53.52	93.01
115	SETSUKO LICHTNECKER	PEER BACH	45.23	46.89	92.12
116	GINA HSU	CHERYL WINSOR	48.92	42.98	91.89
117	VERNA BROOKES	KEN DAWSON	48.32	43.34	91.66
118	ANDREW MILL	ANNETTE MALUISH	42.28	49.34	91.62
119	FERN MCRAE	DAVID MCRAE	46.34	44.43	90.78
120	ALISON BEER	MARIE MILSUM	44.04	46.5	90.54
121	TRUDY LANGE	ROSEMARY MATSKOWS	46.05	44.39	90.44
122	ALLAN MORRIS	BEVERLEY MORRIS	42.42	48	90.42
123	PHILLIP HENSMAN	FRANCES SHEEHY	46.78	43.14	89.92
124	MARGARET ORSBORN	HAROLD ORSBORN	49.76	39.53	89.28
125	XINGKE ZHANG	SHAOLIN SUN	43.12	45.95	89.07
126	ALAN HAMILTON	JUNE GLENN	39.44	49.58	89.01
127	ROGER MINCHIN	CAROL MINCHIN	43.28	45.58	88.87
128	SUE SPENCER	BEV GUILFORD	40.93	47.2	88.12
129	CHRIS ACKERLEY	DOUGLAS RUSSELL	44.31	43.47	87.78
130	CHRISTINE WILSON	TRACEY LEWIS	47.67	39.12	86.79
131	LORRAINE MCARTHUR	ELEANOR MOREL	38.68	47.89	86.57
132	BOB HURLEY	EVELYN HURLEY	43.34	42.71	86.04
133	CHRIS TURNER	KEVIN HILL	40.74	45.21	85.95
134	RODNEY HARRIS	LUCIE ARMSTRONG	42.98	42.96	85.94
135	JUDY BUTLER	BRIAN GALLAHER	40.66	43.59	84.24
136	JUDY MCLEOD	ALAN TURNER	47.54	36.04	83.58
136	GEOFF NORRIS	SITA MONAGHAN	41.41	42.16	83.58
138	MARION KELLY	KAREN MARTELLETTI	47.91	34.64	82.55
139	ALAN GEARE	ANN WOODHEAD	46.94	35.55	82.49
140	JOHN DRISCOLL	RONA DRISCOLL	38.3	42.2	80.5
141	MARY BUCKLAND	TRISH DOWNWARD	49.81	28.85	78.66
142	NICHOLAS CONAGLEN	MARY JOHNSTON	30.36	45.91	76.27
143	GEOFFREY THOMAS	MEREANA CULLEN	38.79	29.78	68.57
144	VINCENT HE	ZACHARY YAN	28.76	38.26	67.02

NZ Restricted Pairs

Rank	Player1	Player2	Session1	Session2	SessionAll
	BILL HUMPHREY	PAUL CARSON	60.01	58.68	118.69
	CYNTHIA JOHNSON	ROGER JOHNSON	57.29		
	CLARE COLES	ANNA KALMA	52.55		
	DIANE EMMS	JANE STEARNS	49.54		112.04
	BRIDGET HANNAWAY-WILL		58.97		111.4
	JANET HOWELL	CHRIS SUTTON	56.31		111.05
_	KEN MCMAHON	CHARLES MCMAHON	54.22		110.3
	BRIAN CRAIG	JOEY CHANG	51.56		
	PHIL RUTHERFORD	RAY CURNOW	57.99		110.07
	KEVIN HU	TONY REN	57.53		109.55
	MAGGIE STRATFORD	SHERRIL HARRIES	55.09	54.4	
	PRISCILLA BLOY	NAOMI HANNAH-BROWN	55.79		
	CHRIS MARSHALL	JAMES THOMPSON	52.95	55.61	
_	BARBARA FITZGERALD	BETTY HOPLEY	58.8	49.59	108.39
	SUE ROSEVEAR	JOHN FECHNEY	57.18		108.33
	PETER RAMSEY	ROBERT POULGRAIN	51.04		108.22
	JOHN CRAIG	KC LEE	57.99		
	CELIA MCKECHNIE				
		ANNE SHEARER	51.74		108.1
	JOHN O'CONNOR	JEREMY FRASER-HOSKIN	54.51	53.41	
	KELVIN TIBBLE	JENNY CARR	47.4		107.93
	LIZ WILCOX	MICHAEL WILCOX	50.81	56.71	107.52
	CAROLYN PARKER	NICK COMBER	57.18		107.29
	ANNETTE FEA	HAMISH RYAN	53.36		107.29
	DAVID BREWER	LYNNE FEGAN	50.41	56.66	107.06
	KAREN SMITH	CANDICE DOYLE	46.53	60.36	106.89
	MICHAEL STUCKEY	MARTIN REISS	61.63	42.88	
	PHIL REVELL	MADELEINE ASKEW	56.13		104.28
	GRAHAM YOUNG	SHIRLEY BAIN	43.23	60.82	104.05
	JULIA ZHU	TONY JIANG	54.46	49.48	103.94
	EDWARD ROGGEVEEN	JENA ROBINSON	54.69	49.25	
31	TEGAN BENNIK	RYAN SONG	44.21	59.03	103.24
32	WAYNE SMITH	STUART GRANT	44.39	57.87	102.26
33	SUSAN ROWE	RICHARD ANDREW	46.18	55.79	101.97
33	HERMANNA HEMMES	HENK HEMMES	55.44	46.53	101.97
35	DENISE MAYHEW	DAVE GARRETT	50.23	50.69	100.93
36	MALCOLM KIRKBY	LAURIE BELFIELD	51.33	49.07	100.41
37	MARGARET DICK	GRAEME DICK	47.63	52.03	99.65
38	VICKI RUSSELL	BEVAN RUSSELL	46.7	52.14	98.84
39	WARREN CARDNO	EUNICE ECCLES	57.7	40.68	98.38
40	PAMELA PEDERSEN	BREN BIRSS	53.36	43.98	97.34
41	MING HIGH	HEATHER ROBERTSON	47.16	49.36	96.53
41	BRONWYN BOUTON	JACOB KALMA	43.46	53.07	96.53
43	OLIVE DENT	LEN DENT	41.15	55.21	96.35
44	N RUSSELL THOMSON	MATTHEW HUGHES	49.07	46.06	95.14
44	DEBORAH GREENWAY	GILDA ROWLAND	51.74	43.4	95.14
46	MAX ROBB	PAUL TOMLINSON	52.6	41.9	94.5
47	JOY WATKINSON	NICKY BOWERS	44.21	50.17	94.39

48 BOB BROWN	SUE BROWN	45.49	47.8	93.29
49 STEPHANIE SMITH	PAM HANCOX	45.2	48.03	93.23
50 GAIL TIPPETT	PAUL MAXWELL	52.66	40.34	93
51 DOT RAPLEY	JENNY COOPER	41.67	50.35	92.01
52 BEV GAY	MARY PENINGTON	39.7	52.14	91.84
53 BARBARA GORDON	SHERRYN MALTHUS	48.5	43.06	91.55
54 CHRISTINE DARVELL	CATH PREEN	52.95	37.67	90.62
55 PAUL FERGUS	PAULINE FERGUS	41.49	46.24	87.73
56 RHONDA GRAHAM	NICK EDGINTON	47.34	38.37	85.71
57 SUE GIBBONS	CHRISTINE YUKICH	40.51	44.97	85.47
58 DAVE GARDINER	JULIA GARDINER	46.35	38.72	85.07
59 JOHN SHEARER	MARGARET SHEARER	42.42	42.53	84.95
60 JULIA WATSON	PETER WATSON	42.01	42.82	84.84
61 MARGE SCOTT	JANE JORDAN	44.85	38.02	82.87
62 DAVID SPENCER	TERESA PHILLIPS	50.17	32.52	82.7
63 CAROL JOSEPH	SHARON MARRYATT	35.13	42.94	78.07
64 PAMELA BUCHANAN	MARY GIBSON COLLINGS	34.9	41.49	76.39
65 NICOLETTE BARTOLI	WENDY MCENTEGART	39.99	35.71	75.69
66 GWYN LOBB	LESLEY CHUBB	55.09	0	55.09
67 GWYN LOBB	RICHARD FLETCHER	0	53.59	53.59



Cnr Caro & Alexandra Streets 0800 Hamilton (4264 5866)

info@visithamilton.co.nz www.visithamilton.co.nz

local knowledge & hidden gems



JLT - SUPPORTING SPONSOR OF NZBRIDGE PROVIDING:

- Business Insurance Solutions
- Tailored Travel Insurance
- Employee Benefits Services

Please contact JLT for further information:

JLT Auckland P: +64 (0) 9 375 9345 JLT Christchurch P: +64 (0) 3 363 1190

JLT Wellington P: +64 (0) 4 495 8214





Living well into retirement



Quail Ridge Country Club Lifestyle Village for over 55's

82 Rainbow Falls Road, Kerikeri, Bay of Islands Call Corina on 0800 782 457 for more information or to view our show home

Come and see what sets us apart we share the capital gain 50/50 *

* special conditions apply